A SURVEY ON THE HABITAT AND DISTRIBUTION OF STREAM FISHES IN THE KERALA PART OF NILGIRI BIOSPHERE RESERV

P.S. Easa C. Chand Basha



KERALA FOREST RESEARCH INSTITUTE PEECHI, THRISSUR

December 1995

Pages: 87

CONTENTS

		Page	File
	Abstract	i	r.104.2
1	Introduction	1	r.104.3
2	Study area	2	r.104.4
3	Methods	8	r.104.5
4	Results	11	r.104.6
5	References	84	r.104.7

ABSTRACT

A survey of freshwater fishes was conducted in Kerala part of Nilgiri Biosphere Reserve during 1993-'95. The major river systems - Kabani. Vythiripuzha, Chaliyar, Kunthi and Bhavani were visited and fishes collected using conventional and traditional methods. Physical features of the habitat were qualitatively assessed. Water quality parameters were estimated using standard techniques.Dietary analyses of the most common species were made. A questionnaire survey was conducted among the tribals to understand the traditional fishing methods and to assess their dependence on fish resources.

A total of 91 species were recorded from the rivers in Kerala part of Nilgiri Biosphere Reserve. Kabani and Vythiripuzha harbours 58 species followed by Chaliyar with 50. Twenty four species were recorded from Bhavani and 10 from Kunthi river. Two new species of fishes, Pangio bashai and Homaloptera menoni were described from Chalikkal and Muthikkulam respectively. New additions to the freshwaters of Kerala and range of extensions were also recorded. Freshwater fishes in the area included 25 species endemic to Western Ghats and five endangered ones. Water quality parameters were within the optimal ranges in most of the areas. The dietary analyses of selected fishes revealed that majority of them were benthic insectivores. The tribals of the area depend heavily on the fish resources for own consumption. Fishing methods employed by the tribals are largely destructive to the aquatic system. Major threats to the aquatic fauna in general and the fishes in particular are the unscientific and non-sustainable methods of fishing and pollution due to biotic factors.

1. INTRODUCTION

Biodiversity conservation necessitates knowledge on the diversity of animals and plants, their distribution and status. Western Ghats with a variety of vegetation types, climatic zones and remarkable endemism is considered to be one of the hot spot areas for conservation. Kerala part of Western Ghats is the source of forty four rivers of which three are east flowing. Damming the rivers for irrigation and hydro-electric projects, introduction of exotic fishes in reservoirs, pollution of major aquatic systems and recent outbreak of diseases generated greater concern of the native fish fauna among the conservationists.

Study on the freshwater fishes of India dates back to 1822 when Hamilton-Buchanan published his Account of the fishes found in the river Ganges. Later, Jerdon (1848) published his work on the fishes of South India especially Cauvary river. But, a comprehensive and authoritative account on the fishes of Indian region was published only during 1875-1878 and 1889 by Francis Day. During the intervening hundred years, there was nothing substantially published to fill the lacuna. Recent publications by Mishra (1976), Jayaram (1981a). Datta Munshi and Srivastava (1988). Menon (1987 & 1992) and Talwar and Jhingran (1991) supplemented information on the freshwater fish fauna of India. In addition, information on the fauna of Western Ghats is also available from the publication by Day (1865). In general. studies on the fish fauna of Western Ghats outside Kerala is very few (Jayaram, 1981b and Jayaram et.al, 1982). Study on fresh water fishes of Kerala starts with Day's monumental classic works, Fishes of Malabar (1865) and Fishes of India (1889).The Travancore region was comparatively well explored (Pillay, 1929; John, 1936: Horaand Law, 1941: Hora&Nair, 1941; Chacko, 1948 and Silas, 1950 & 1952). Raj (1941a & b) described two new species from Periyar Tiger Reserve. Malabar region, especially the region north of Palghat gap remained underexplored. Hora (1942) described fishes in Wayanad and the adjacent areas. Silas (1951) listed the fishes of Anamalais and Nelliampathis. Mukerji (1931) and Rajan (1955) reported fishes of Bhavani and Remadevi and Indra (1986) described fishes of Silent Valley. Recently, Pethiyagoda and Kottelat (1994) described three new species of fishes from Chalakudy river.

The present study was taken up to document the distribution of fresh water fishes in Kerala part of Nilgin Biosphere Reserve and to study various aspects of their habitat. It was also envisaged to study different methods of fishing by different communities and assessed major threats to the fauna in the area.

2. STUDY AREA

Biosphere Reserves are constituted to conserve representative ecosystems. Areas around the Nilgiri mountain and adjoining hills of Western Ghats, which include two of the biogeographic provinces namely the Malabar rain forests and the Deccan thorn forests were declared as Nilgiri Biosphere Reserve (NBR)in 1986. The Biosphere Reserve is aimed to conserve "Biological and Cultural" heritage of the above regions.

NBR is located in the south - west portion of Western Ghats, (north of Palghat gap between 1045' and 125' N Lat. and between 76 10' and 77 10' E Long.), and is about 5500 Km² in extent (Fig.1)The geological evidences suggest that the underlying rocks are two billion years old. Topographic variations ranging from low lying valleys in the west to mountains over 2000 m and flat elevated table land of nearly 800-1000 m above the sea level in the east have resulted in diverse climatic vegetation zones. This leads to diverse type of habitats like tropical wet evergreen forests, tropical semi-evergreen forests, montane sholas with associated grasslands, moist deciduous and dry deciduous forests.

The northern part is formed by the Wayanad, Mysore. Sigur and Talamalai plateau with associated hills at a general elevation of 700-1000 m. On the west, the slopes constituting Nilambur, New Amarambalam and Silent Valley Reserves descend to 250 m in Calicut plains. To the south, the Attapadi plateau, Siruvani and Bolampatti hills show their own diverse topography from 1800to 150m in the Palghat gap. On the east, the Nilgiri slopes down to 250 m in the Coimbatore plains.

The Kerala part of Nilgiri Biosphere Reserve extends over an area of 1455Km² encompassing Wayanad Wildlife Division, Silent Valley National Park, Mannarkkad. Nilambur North and South divisions. The Core zone forms about 240 Km². the Forestry zone 870 Km², the Tourism zone 100 Km² and the Restoration zone 246 Km². Vegetation types observed in the Nilgiri Biosphere Reserve of Kerala portion are tropical wet evergreen Forests,

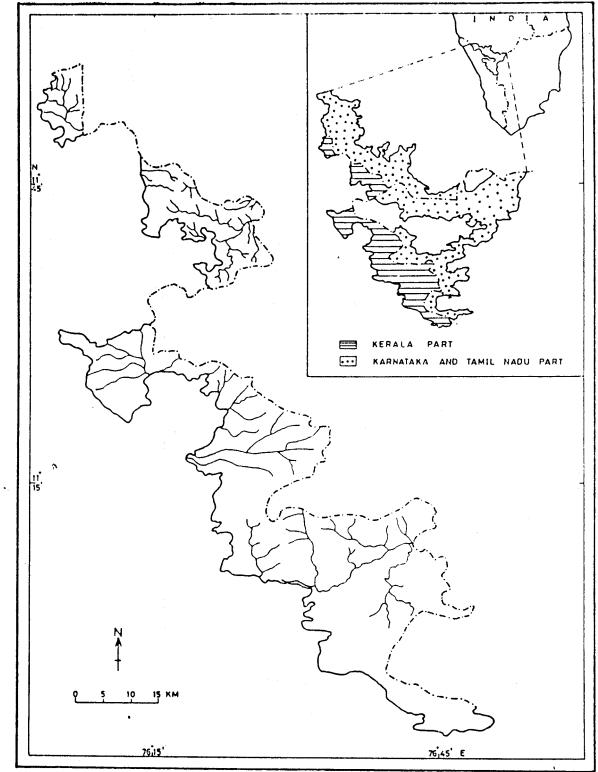


Fig. 1 Nilgiri Biosphere Reserve showing the drainage systems in Kerala

tropical montane shola and grasslands, tropical semi-evergreen forests, tropical dry deciduous forests and tropical dry thorn forests.

2.1 WAYANAD

Wayanad is contiguous with Bandipur Tiger Reserve and Rajiv Ghandhi National Park of Karnataka and Mudumalai of Tamil Nadu (Fig.2). The total extent is about 1200 Km², of which 344 Km² form the Wayanad Wildlife Sanctuary. The eastern and western slopes of Wayanad plateau differ in topography and climate. The Wayanad plateau is at an elevation of 900-1600 m. The northern part, with an elevation of 700-1600 m differs from the south western slope of uneven peaks ranging from 1000-2000 m. The vegetation types include evergreen forests confined to the northern parts and deciduous forests in the areas bordering adjacent states. The natural forests are intervened with bamboo thickets and plantations of teak and eucalyptus.

The east flowing Kabani is the major river in the area. A number of rivulets and streams drain the areajoining Kabani. The Western slope is drained by the west flowing Vythiripuzha joining Kuttiadi river.

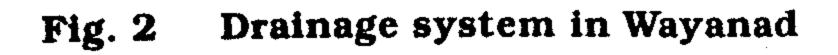
2.2 NILAMBUR

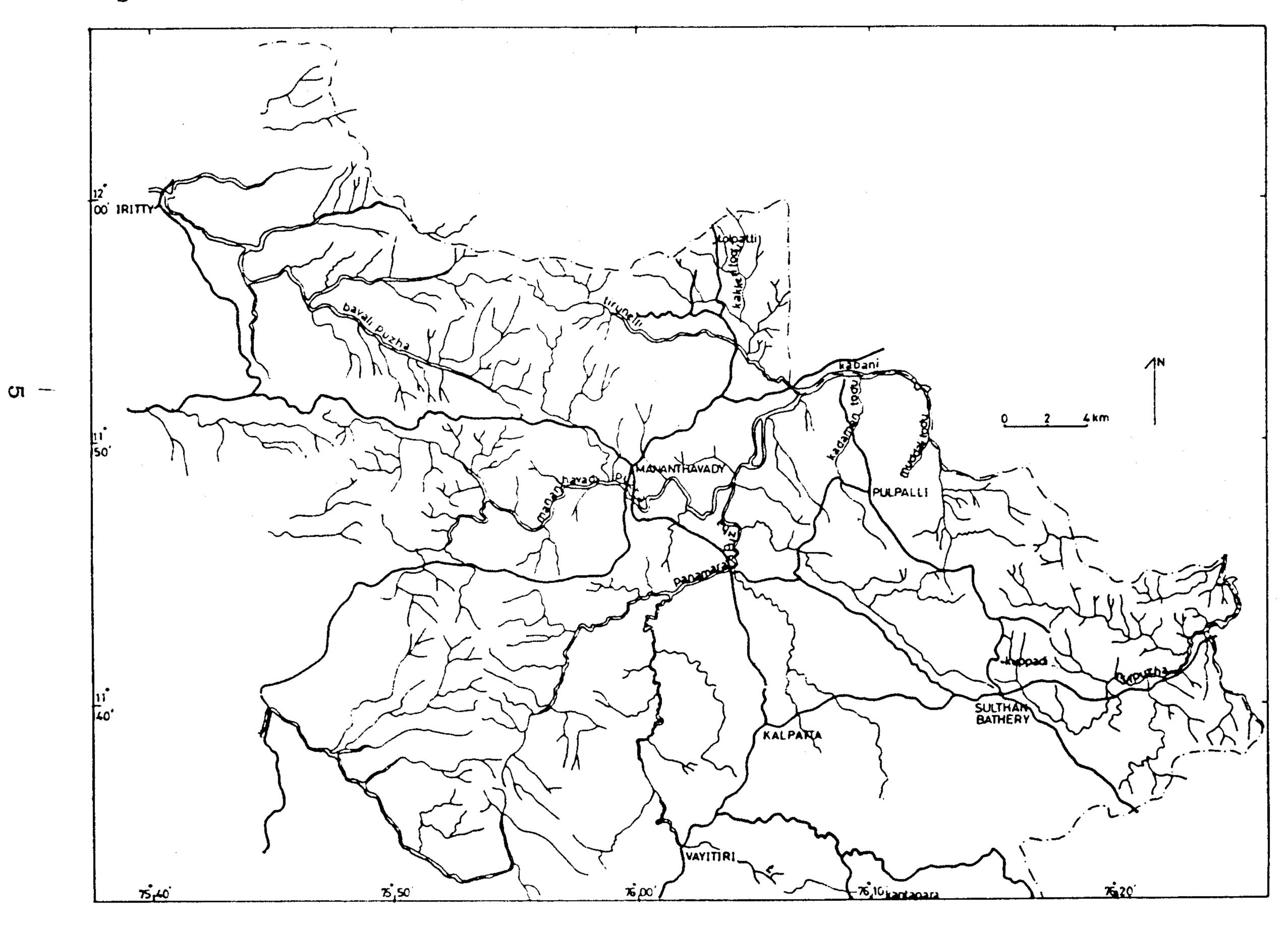
Nilambur Reserve Forest is located in Malapuram district of Kerala (between 11 16' and 11 34' N Lat. and between 76 31' and 76 31' E Long.). The Reserve consists of evergreen and moist deciduous forests with intervening bamboo thickets. Teak plantations are seen in the areas nearer to habitations. It is drained by west flowing Chaliyar river with a number of tributaries (Fig.3).

2.3 SILENT VALLEY NATIONAL PARK

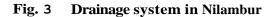
Silent Valley National Park, with an extent of about 89 Km². is located in the Palghat district of Kerala between 11 4' and between 11 13' N Lat. and between 76 24' and 76 29' E Long.). It is bounded by the Nilgiris and forests of Nilambur along the north and Attapadi Reserve forests along the south (Fig.4).Forests of Nilambur and Attapadi form the western and the eastern boundaries respectively. Major vegetation types consist of wet evergreen forests and montane grasslands and shola forests.

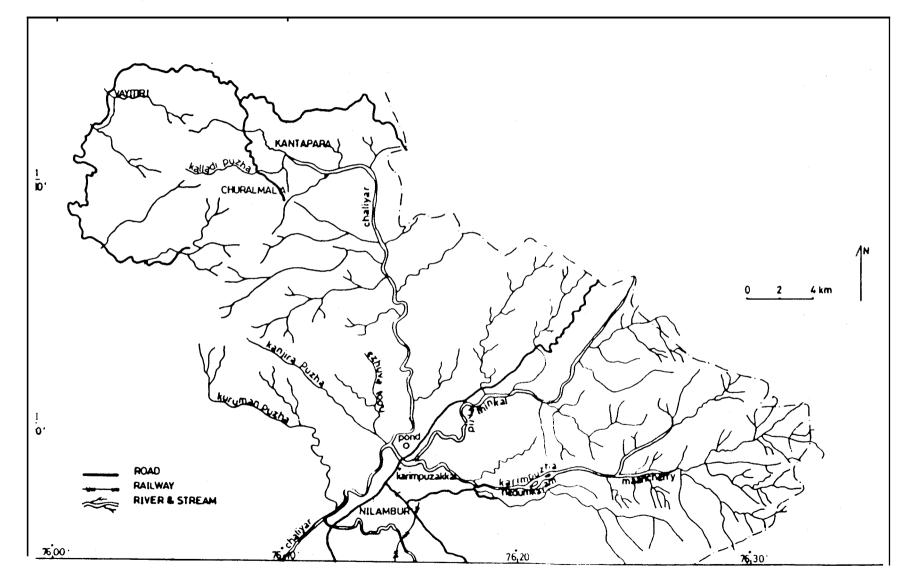
The drainage system is formed by the river Kunthi and its tributaries. Kunthi river is one of the major tributaries of the river Bharathapuzha. The stream, Ambalaparathodu, Thodu after Thondathodu and Thondakulam are not





.





σ

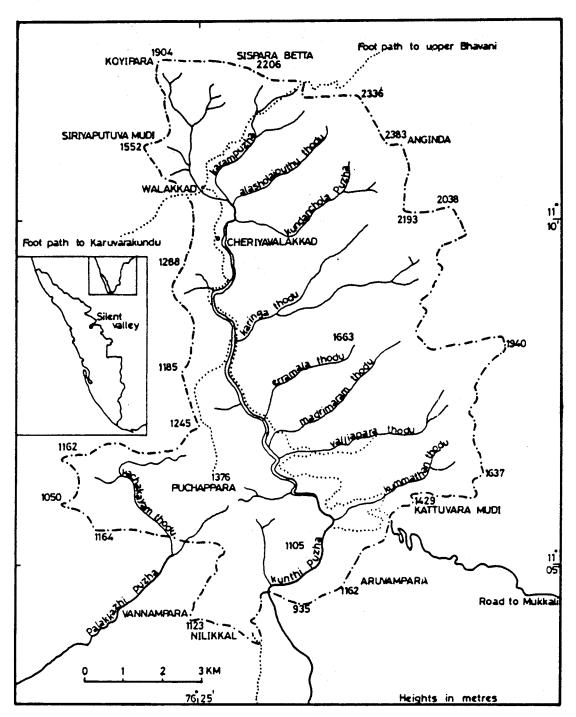


Fig. 4 Drainage system in Silent Valley

draining to Kunthi river. But the area falls under the Park and hence these are treated under Kunthi river system for the present study.

2.4 ATTAPAD1

Attapadi valley is situated in Palghat district between 1055' and between 11 14' N lat. and between 76 27' and 76 48' E Long.). The area is bordered in the north by Nilgiri district of Tamil Nadu, in the west by Malapuram district, in the south by Palghat district, and in the east by Coimbatore district (TN) (Fig.5). The area is about 765 Km². The three major regions of the valley are the Valley proper, Nilgiri Range along the northern side of the valley and Vellingiri Range (Muthikkulam Reserve) on the southern side. The entire valley is rugged with a range of elevation from about 250-1700 m except for the eastern side where it is comparatively less undulating and gently sloping. Malleswaramalai (1664 m) is considered as the highest peak in the valley region. Nilgiri Range region has steep slopes and cliffs with the elevation ranging from 1600 m to 2300 m. The altitude varies from 750 m to 2100 m in the Vellingiri Range consisting largely broken hills.

The area is drained by two major rivers viz., Bhavani, originating from the Nilgiri Range and Siruvani, originating from Vellingiri Range. The river Bhavani flows southward upto Mukkali and then turns northward to Coimbatore district, while the river Siruvani joins Bhavani at Koodappatty (Menon, 1988).

2.5 MUTHIKKULAM-SIRUVANI

Muthikkulam Reserve (between 1055' N to 1103' N Lat. and between 7635' to 7641' E Long.) is situated on the Siruvani plateau of Palghat district and covers an area of about 64 Km². This Reserve is almost cut-off from north, east and west. Siruvani river forms the drainage system (Fig.5).Elevation ranges from about 600 m to 2065 m (Basha, 1987).

3. METHODS

3.1 SPECIES INVENTORY

Major rivers and streams were visited in different seasons during the year 1993-1995. Collection of fishes were made from different places along the

8

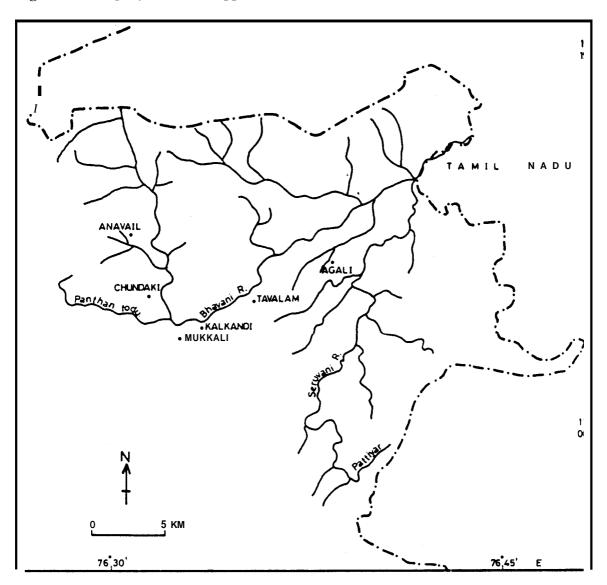


Fig. 5 Drainage system in Attappadi and Muthikulam

streams using scoop net, cast net and gill nets of varying mesh size. Conventional methods like bund making and sieving by clothes, practised by tribals were also employed in suitable areas. The fishes were preserved in 10% Formaldehyde with maximum care to avoid disgorgement or defecation of fishes due to stress during immediate transfer to Formaldehyde. Sufficient number of specimens of common and abundant fishes were taken for dietary analyses. The works of Day (1865 & 1878) Jayaram (1981a). Datta Munshi & Srivastava (1988) and Talwar and Jhingran (1991) were referred for identification. The Homalopterids and loaches were dealt under family Homalopteridae and Cobitidae instead of Balitoridae. In most cases, the current names are preferred. The *Gonoproktopterus* and *Neolissocheilus* (Talwar & Jhingran 1991) were treated under the genus *Puntius*.

3.2 HABITAT ANALYSES

Physical features of the habitat viz, width, depth, substrate distribution, canopy cover, land use pattern, nature of water, flow rate and disturbance were qualitatively assessed at the locations of collection . The flow rate was noted as 0 when the water was stagnant and 5 when it was fast flowing. Disturbances were noted in scales with 0 as no disturbance and 5 as very high. The chemical parameters of water such as the Dissolved Oxygen (DO) (Winkler's method), conductivity and temperature (Electronic conductivity - temperature meter WTH 0931) were measured in the field. Water samples were collected and analysed in the laboratory for alkalinity, total hardness, chloride and phosphate (APHA, 1985).

3.3 DIETARY ANALYSES

Nineteen species of fishes, which were most common and abundant were selected for dietary analyses. All specimens of each species were pooled and about twenty numbers of each () if the specimens were limited in number) were selected representing all size classes. Each fish was treated individually for dietary analysis, cut open and gut removed. For each gut, the contents of the stomach or intenstine up to the first bend (if no stomach present) was removed to a glass slide and examined under a stereo dissection microscope. The entire food items were then immediately identified and estimated to the percentage volumes through biovolume method (Hynes, 1950).

The gut contents were classified into the following:

(1) Littoral vegetation and macrophytes (LITV), (2) higher terrestrial plant leaves and their remains such as seeds, flowers, etc. (TERP), (3) small algae including diatoms (SALG), (4) filamentous algae (FALG), (5)watermites (WMIT), (6)Chironomid larvae (CHIR). (7) Ephemeropteran larvae (EPHE). (8) Trichopteran larvae (TRIC), (9)insects of terrestrial origin like red ants, black ants etc. (ITEO), (10)adult aquatic insects (AAQI), (11) benthic microinvertebrates like Cladocerans (BEMI), (12) others including all other categories like Dipteran larvae other than Chironomids, Lepidopteran larvae (OTDI) and (13) Detritus (DETR). The presence of sand grains, clay particles, if any, in the diet was recorded.

3.4 FISHERY ACTMTIES OF TRIBALS

Kattunaikkans, Pathinaikkans. Cholanaikkans, Mullakurumar, Kurichiyar, Paniyar, Urali and Adiyans are the tribals residing near the streams in Kerala part of Nilgiri Biosphere Reserve. A questionnaire survey was conducted among the tribals residing in Maancherry, (Karulai), Nulpuzha, Kuruva, Mananthavady and Thirunelli. The questionnaire was scheduled to collect information on the involvement of the tribals on fishing, the species and the fishing method employed.

4. RESULTS

4.1 DESCRIPTION OF RIVER SYSTEMS

4.1.1 Kabani and Vythiripuzha

The east flowing Kabani and its tributaries form the major drainage system in Wayanad. Collections were made from fifteen locations in Kabani and tributaries. Of these, Kakkanthodu at Tholpetty and the streams near Vandikkadavu and Kuppadi were seasonal. All the streams pass mostly through forest areas for a long distance and the riparian vegetation was thick except for the sites at Panamaram, Kurichiat, Mananthavady and Kalloorthodu (Table 1). The riparian vegetation was mainly trees of higher

SL		Flow	Width	Depth			5	Substrat	e distribu	ution in 9	ю		-canopy		distur-	Nature
SL No.	Location	pattern	(Max.) m	(Max.) cm	Vegetation	sand	mud	bed- rock	gravel	bould- ers	peb- bles	cob- bles	-canopy %	Land use	валсе	10
1.	Nulpuzha	3	7.5	25	Trees	10	-	75	5	10	-	-	80	MDF	1	bnv
2.	Nalloorthodu	1	3.5	100	Trees	-	30	40	-	30	-		90	Agri. (Paddy, Ginger)	0	bnv
3.	Kurichiat	2	2.5	100	Herbs, shrubs, trees	25	75	-	-	-	-	-	•	MDF	0	bnv
4.	Vandikkadavu	1	4.0	50	Tr ce s. Bamboo. Shrubs	20	20	-	30	30	-	-	60	MDF	1	bav
5.	Panamaram	4	10.5	70	Herbs. Shrubs, trees	80	20	-	• •	-	•		-	Agrt. (Paddy)	3	buv
6.	Mananthavady	4	10.5	70	Shrubs, trees	30	30	-	40	-	•		-	Agri. (Paddy. Plantain)	2	bnv
7.	Chertyanaikatty	r 3	3.5	200	Tr ce s. Bamboos	-	-	100	-	-	•	*	80	MDF	2	bnv
8.	Thirunelli	4	7.0	200	Trees. Shrubs	10	- -	10	10	20	25	25	30	MDF. Agri. (Paddy)	2	с
9.	Naduthana	1	1.5	50	Tr ce s. Shrubs. Bamboos	• •	15	-	35	50		· ·	70	MDF	0	bnv
10.	Perikkallur	3	12.5	70	Tr ce s. Bamboos	10	10	50		30	-	÷	10	Agri. (Paddy. Banana)	2	brw
11.	Vythiri	3	6.5	40	Trees. Shrubs	30	•	••••	50	20	-		20	Agri. (PLN)	2	c/bv
12.	Kabant- Kuruva	4	12.5	60	Mango tr ce s	60	5	20	5		10		20	MDF	2	bnv
13.	Kakeri	1	2.5		MDF. Shrubs. Tr cc s	80	10	1999 - 1 - 199 1999 1	10	· .			40	MDF	0	hnv
14.	Naikatty	1	2.5	50	Tr ce s, Bamboos	•	•••••	95		5	•	· · · · ·	60	MDF	0	pur.
15.	Kalloorthodu	1	2.5	50	Bamboos	80	••••••	• • • • • • • • • • • • • • • • • • • •	20	-		÷		Agrt. (Paddy, Ginger)	3	bnv

2

× 1

Table 1. Physical features in collection locations in Kabani and Vythiripuzha

-

Flow pattern - : 0-Stagnant: 1-Very slow: 2-Slow: 3-Moderate: 4-Fast: 5-Turbulent

Disturbance 0-No disturbance; 1-Very less: 2-Low; 3-Moderate; 4-High: 5-Very high

Land use : H-Habitation: A-Agriculture Imixed); F-Reserve Forest

Nature of water : C-Clear: by-Bottom visible, bny-Bottom not visible

Ŧ

1.90

12

Q

2 :

taxonomic level. Land use pattern at collection locations were more or less uniform with either moist deciduous forests (MDF) or agricultural lands (Table 1). In most of the locations, MDF was associated with habitation or human settlements. The stream sections with less or no canopy had high water temperatures due to exposure to sunlight. whereas shading reduced the water temperature in sections with high percentage of canopy.

Sand, mud, gravel and boulders were the most abundant and common substrates in the east flowing streams (Table 1). The flow pattern at study locations were low to high with neither stagnant water nor high flow regimes. The major substrates in the west flowing streams in Vythiripuzhavaried from bed rocks to boulders (Table.1). The streams were with moderate riparian vegetation.

Most of the areas were disturbed due to unscientific fishing. retting of palm leaves and the drainage from agricultural fields. The streams were possibly polluted by the pesticides and herbicides from the nearby estates.

The results of estimation of the water quality parameters showed high conductivity in all the east flowing streams indicating high amount of dissolved solids (Table 2). High conductivity, alkalinity and total hardness were influenced by upland activities. Dissolved Oxygen was never found to be a limiting factor except at the stream at Naikatty (3.50mg/l).

4.1.2 Chaliyar river system

Chaliyar and its tributaries are perennial streams flowing through different types of vegetation (Table 3).Water was clear and visible in most of the sites. The riparian vegetation at most of the locations was highly degraded with little or no overhanging vegetation (Canopy 0-10%). The most dominant substrates in the study sites of Nilambur were sand and gravel. Highest disturbance was noted at chaliyar with fishing, sand excavation, laundering, bathing and washing of vehicles. The disturbance was least at Maancherry and Karimpuzha. The land use around the streams varied from forests to mixed agricultural land and settlements.

Conductivity, chloride, alkalinity, total hardness. dissolved oxygen and phosphate values were within optimal ranges except for some locations (Table 4). The high values at Poovathumkallu and Chalikkal may be due to increased disturbance and changes in the land use pattern. Among the sites in Nilambur, a relatively pristine condition prevailed at Maancherry and

SI. No.	Location	Dissolved oxygen	Conducti- vity	Alkalinity	Total hardness	Chloride	Tempe- rature	Phosphate
INU.		(mg/l)	(µS/cm)	(mg/1)	(mg/1)	(mg/1)	(°C)	(mg/1)
1.	Nulpuzha	6.50	980	24	34	10	23.9	7.4
2.	Nalloorthodu	6.70	1398	58	50	08	23.0	2.5
3.	Kurichiyat	5.70	1802	62	62	16	25.4	5.0
4.	Vandikkadavu	6.15	2600	96	98	18	27.6	7.4
5.	Panamaram	5.00	978	30	30	14	27.3	7.4
6.	Mananthavady	7.10	554	16	18	18	28.4	0.0
7.	Cheriyanaikatty	4.60	2660	90	92	26	25.6	0.0
8.	Thirunelli	6.50	351	14	10	. 08	26.3	0.0
9.	Naduthana	6.20	2210	86	76	18	23.6	10.0
10.	Perikkallur	5.60	1405	52	48	14	26.0	0.0
11.	Vythiri	6.50	411	14	14	12	30.0	3.4
12.	Kabani-Kuruva	5.80	1215	44	52	12	27.4	4.4
13.	Kakeri	8.10	2720	76	96	30	26.2	6.9
14.	Naikatly	3.50	1995	72	68	16	26.8	5.5
15.	Kalloorthodu	5.85	1625	50	50	16	30.5	74

Table 2. Water quality parameters at study sites in Kabani and Vythiripuzha

		Diam	Width	Depth		[Substrate	e distribi	ution in %)		canopy	Land	distur-	Nature
Sł. No.	Location	Flow pattern	(Max.) m	(Max.) cm	Vegetation	sand	mud	bed- rock	gravel	bould- ers	peb- bles	cob- bles	%	use	bance	of water
1.	Chaliyar	1	150	100	Rubber, bamboo, trees, shrubs	100	0	0	0	0	0	0	10	HA	5	c/bnv
2.	Maancherry	4	30	110	MDF, bamboo, shrubs	0	0	45	5	30 ⁻	10	10	10	F	1	c/bv
3.	Nedumkayam	3	40	80	shrubs, trees	15	0	15	5	45	10	10	0	F	2	c/bv
4.	Poovathumkallu	3	75	90	shrubs, trees	30	0	0	40	0	0	30	0	A	4	c/bv
5.	Kurumanpuzha	2	50	80	MDF, Agri. lands	15	0	0	30	20	0	35	0	FA	3	c/bv
6.	Chalikkal	3	90	50	shrubs, trees	10	0	0	20	30	20	20	10	HAF	3	c/bv
7.	Kanjirapuzha	3	35	20	trees, shrubs	0	0	90	0	10	0	0	0	FA	2	c/bv
8.	Karimpuzha	1	90	45	shrubs, trees	30	0	10	60	0	0	0	0	FA	1	c/bn
9.	Kanthampara	4	7	150	Trees, shrubs		-	5	10	85	-	-	30	E	2	c/bv
10.	Chooralmala	4	. 5	100	Trees, shrubs	5	-	50	10	35	-	-	40	E	2	c/bv

Table 3. Physical features in collection locations in Chaliyar

Flow pattern : 0-Stagnant; 1-Very slow; 2-Slow; 3-Moderate; 4-Fast; 5-Turbulent

Disturbance : 0-No disturbance: 1-Very less; 2-Low; 3-Moderate; 4-High; 5-Very high

Land use : H-Habitation; A-Agriculture (mixed); F-Reserve Forest

Nature of water : C-Clear; by-Bottom visible; bny-Bottom not visible

SI.	Location	Dissolved oxygen	Conductivity	Alkalinity	Total hardness	Chloride	Tempe- rature	Phosphate
No.		(mg/l)	(µS/cm)	(mg/1)	(mg/1)	(mg/1)	(°C)	(mg/1)
1.	Chalikkal	5.70	893	34	30	10	28.4	0.0
2.	Kurumanpuzha	6.45	516	18	16	10	31.3	3.0
3.	Maancherry	8.05	456	16	16	06	26.8	7.0
4.	Nedumkayam	6.95	606	22	20	10	32.5	6.0
5.	Karimpuzha	7.85	901	36	32	12	33.3	7.4
6.	Poovathumkallu	7.25	820	30	30	- 08	32.6	5.0
7.	Kanjirapuzha	7.80	428	18	14	10	29.0	3.0
8.	Chaliyar	6.25	910	34	32	14	29.2	6.2
9.	Kanthampara	7.90	827	28	30	12	28.3	0.0
10.	Chooralmala	6.70	330	12	14	08	26.2	0.0

Table 4. Water quality parameters in collection locations in Chaliyar

Nedumkayam and also to some extent at Kanjirapuzha. In general, the water quality parameters were within safer limits without affecting much by point and/or nonpoint sources of pollution.

4.1.3 Kunthi river system

The Kunthi river system had unpolluted waters with undisturbed riparian vegetation having high canopy value (20-95%) except at Pathrakadavu (10%) and Kunthi at Sirendhri (10%). The river is passing through evergreen vegetation throughout its course(Table 5). Bedrock, gravel, boulders and pebbles were the most dominant substrates in most of the study sites. The flow pattern varied from very slow to turbulent (Pathrakadavu). Water was never stagnant at any location.

The results of estimation of water quality parameters show low values of conductivity except in Neelikkal (402 S/cm) indicating the least amount of dissolved solids (Table 6). Phosphates in the streams varied from traces to high value at most of the study sites. All the other parameters like total hardness, temperature, chloride, alkalinity and dissolved oxygen were within the optimum range indicating least disturbance (Table 6).

4.1.4 Bhavani river system

Study sites in Bhavani river system were selecred from Anawai to Thavalam along the Bhavani nver and five sites along Siruvani river area. The land use pattern along the river varied from evergreen and moist deciduous forests to agricultural fields and wastelands (Table 7).Disturbance was moderate at most of the sites except at Anawai (nodisturbance).Bedrock, gravel, boulders, pebbles and cobbles formed the most abundant substrates in most of the study sites. Sand and mud were poorly represented. Canopy cover along the streams varied from 0 (Kalkandi and Thavalam) to 95% (Damsite and Sinkaparathodu).

The results of estimation of water quality parameters showed high conductivity (447-903 S/cm) indicating high amount of dissolved solids except at Sinkaparathodu where it was minimum (Table 8). The values of phosphates (0.00-5.00 mg/l), chloride (6-10 mg/l), alkalinity (10-18 mg/l), dissolved oxygen (5.4-7.5 mg/l) were within the safer levels. Total hardness observed at Kalkandi and Thavalam was high (52 mg/l each). This may be due to the proximity of stream to the habitation. The values were within safer levels at all other sites (Table 8).

			c	cII			Sub	strate	distrib	ution i	n %				of
SI. No.	Location	Flow pattern	Width (Max.) m	Depth (Max.) c	Vegetation	sand	mud	bed- rock	gra- vel	boul- ders	peb- bles	cob- bles	canopy %	distur- bance	Nature water
1.	Neelikkal	1	1	50	Evergreen	-	-	10	-	-	90	-	90	0	c/bv
2.	Panchalithodu	4	5	100	Evergreen	-	-	5	5	20	70	-	50	0	c/bv
3.	Valiyaparathodu	4	3	100	Evergreen	-	-	5	10	10	75	-	50	0	c/bv
4.	Poochiparathodu	3	2	50	Evergreen	-	10	-	10	-	-	80	90	0	c/bv
5.	Thondakkulam	1	1	50	Evergreen	-	-	75	5	10	10	-	5	0	c/bv
6.	Thodu after Thondathodu	1	1	25	Evergreen	-	-	_	5	95	-	-	70	0	c/bv
7.	Ambalaparathodu	2	1	25	Evergreen	. –	-	5	-	80	15	-	70	0	c/bv
8.	Poonchola	4	9	150	Evergreen	-	-	-	10	-	90	-	30	0	c/bv
9.	Cheriyawalakadu	4	3	75	Evergreen	-	-	3	2	80	15	-	20	0	c/bv
10.	Walakadu	4	3	100	Evergreen	-	-	60	5	25	10	-	65	0	c/bv
11.	Kunthi at Sirendhri	4	8	150	Evergreen	-	-	35	10	25	20	-	10	0	c/bv
12.	Kummathanthodu	3	5	50	Evergreen	-	-	15	5	80	-	-	25	0	c/bv
13.	Pathrakadavu	5	9	150	Evergreen	-	-	35	-	65	-	-	10	1	c/bv

Table 5. Physical features in collection locations in Kunthi river

Flow pattern : 0-Stagnant; 1-Very slow; 2-Slow; 3-Moderate; 4-Fast; 5-Turbulent

Disturbance : 0-No disturbance; 1-Very less; 2-Low; 3-Moderate; 4-High; 5-Very high

Land use : H-Habitation; A-Agriculture (mixed); F-Reserve Forest

Nature of water : C-Clear; by-Bottom visible; bny-Bottom not visible

Sl. No.	Location	Dissolved oxygen	Conducti- vity	Alkalinity	Total hardness	Chloride	Tempe- rature	Phosphate
NO.		(mg/l)	(µS/cm)	(mg/1)	(mg/1)	(mg/1)	• • (°C)	(mg/1)
1.	Neelikkal	5.1	402	14	12	10	21.6	0.00
2.	Panchalithodu	7.2	284	10	10	08	24.1	0.00
3.	Valiyaparathodu	7.3	316	12	. 10	08	23.8	5.00
4.	Poochiparathodu	7.0	263	10	08	06	22.8	0.00
5.	Thondakkulam	5.8	278	10	06	08	22.5	0.00
6.	Thodu after Thondathodu	6.1	329	12	10	- 08	21.9	2.40
7.	Ambalaparathodu	7.4	307	12	10	08	23.1	0.00
8.	Poonchola	6.4	272	10	08	08	25.4	7.40
9.	Cheriyawalakkadu	7.4	235	08	08	06	23.5	5.00
10.	Walakkad	7.5	207	12	08	06	24.3	0.00
11.	Kunthi at Sirendhri	7.0	279	12	08	06	26.2	0.00
12.	Kummathanthodu	7.1	398	16	14	10	23.5	0.00
13.	Pathrakadavu	7.9	252	10	08	06	24.3	2.40

Table 6. Water quality parameters in collection locations in Kunthi river

Table 7. Physical features in collection locations in Bhavani river

SI. No.	Location	Flow pattern	Width (Max.)	Depth (Max.)	Vegetation	sand	pnu	bedrock	boulders	Gravel	pebbles	cobbles	Can-opy %	distur- bance	Nature of water
1.	Anavai	1	3.5	100	Evergreen	-	-	25	70	5	-	-	10	0	c/bv
2.	Chindakki	5	4.0	200	MDF	-	-	85	15	-	-	-	5	1	c/bv
3.	Kizhechindakki	1	4.0	150	MDF	-	-	-	20	5	75	-	10	3	c/bv
4.	Panthamthodu	3	6.0	25	Evergreen	15	-	-	10	-	75	-	30	Ó	c/bv
5.	Kalkandi	5	8.0	150	Agri. fields	10	-	-	-	5	85		0	3	c/bv
6.	Thavalam	2	9.0	150	Wasteland	-	5	-	-	-	95	-	0	3	c/bv
7.	Meppathur	1	8.0	200	Evergreen	-	-	-	80	20	-	-	50	3	c/bv
8.	Bhavani Mukkali	3	6.0	100	MDF	-	-	60	10	30	-	-	10	3	c/bv
9.	Pattiyar	1	2.0	50	MDF	-	-	5	-	-	95	-	10	2	c/bv
10.	Dam Site	2	1.0	50	MDF	-	-	-	20	-	80	-	95	3	c/bv

Flow pattern : 0-Stagnant; 1-Very slow; 2-Slow; 3-Moderate; 4-Fast; 5-Turbulent

Disturbance : 0-No disturbance; 1-Very less; 2-Low; 3-Moderate; 4-High; 5-Very high

Land use : H-Habitation; A-Agriculture (mixed); F-Reserve Forest

Nature of water : C-Clear; by-Bottom visible; bny-Bottom not visible

SI.	Location	Dissolved oxygen	Conductivity	Alkalinity	Total hardness	Chloride	Tempe- rature	Phosphate
No.		(mg/l)	(µS/cm)	(mg/1)	(mg/1)	(mg/1)	(°C)	(mg/1)
1.	Anavai	5.6	490	10	12	6	23.7	0.00
2.	Chundakki	7.6	565	10	30	6	23.7	5.00
3.	Kizhechundakki	7.4	552	12	30	6	24.1	5.00
4.	Panthamthodu	5.5	447	18	14	. 8	24.7	2.40
5.	Kalkandi	6.9	557	18	52	. 8	25.3	5.00
6.	Thavalam	5.4	685	18	52	10	26.8	5.00
7.	Meppathur	6.9	903	12	30	6	25.2	5.00
8.	Bhavani at Mukkali	7.2	567	16	36	8	26.2	4.00
9.	Pattiyar	6.9	667	08	06	6	25.3	5.00
10.	Dam Site	5.6	490	10	08	6	23.7	0.00
11.	Sinkaparathodu	7.5	247	10	06	6	23.3	0.00

Table 8. Water quality parameters in collection locations in Bhavani river

4.2 SPECIES INVENTORY

4.2.1 Kabani and Vythiripuzha

A total of 58 species belonging to 17 families and 31 genera were collected from 15 locations from Kabani river and Vythiripuzha in Wayanad (Table 9). The streams in Wayanad support twenty five species endemic to Western Ghats. Most of the species like *Puntius melanampyx*, *Barilius gatensis*, *Danio malabaricus*, *Rasbora daniconius*, *Garra mullya* and *Lepidocephalus thermalis* were uniformly distributed and haw a wide distributional range extending throughout India and adjacent countries (Jayaram, 1981a, Talwar & Jhingran, 1991). Osteochilus brevidorsalis, Labeo potail, poecilia reticulata, Noemacheilus nilgiriensis, and *N*. petrubanarescui are new additions to Kerala. Danio (brachydanio)rerio is a new record for Kerala (Shaji and Easa, 1995).Noemacheilus nilgiriensis and *N*. petrubanarescuiare new species described by Menon (1987)from Netravathi river at Dharmasthala. The present observation in Wayanad is the second report of their occurrence from a different locality.

Tilapia mossambica, Lubeo rohita, Cyprinus carpio communis and *Poecilia reticulata* are alien species and the exact time of mtroduction of these are not available from any source. All these species, except *Poecilia reticulata* thrive well in these streams and probably than the name ones.

Some of the species were observed only from the west flowing rivers. *Noemacheilus sinuatus*, a rare loach was observed only in Vythiri. The endemic, *Puntius wynaadensis* was also from the same locality.

Silurus wynaadensis, Noernacheilus striatus and Clarias dayii which were reported earlier from Wayanad could not be located during the present survey. The common and widely distributed species like *Channa marulius*, *C. striatus* and *Wallago attu* were very less in number. It might be due to the fish disease (Epizootic Ulcerative Syndrome) which was prevalent in the area recently.

The present survey indicates the richness of Wayanad in terms of fish diversity. The area supports two endangered ones and twenty five species endemic to Western Ghats. However, even the more widely distributed fishes were not abundant in most of the areas. Pollution due to retting of palm leaves, application of pesticides and insecticides could be the most important threats to the freshwater ecosystem of Wayanad. Further, the unscientific and destructive methods of collection using dynamite and poisonous plants may completely wipe out the fish communities in the long run.

Table 9. Distribution of fishes in different locations in Kabani and Vythiripuzha

Species	Nulpuzha	Thirunelli	Kakkari- thodu	Kabani	Vythiri	Kuppadi	Vandikadav	Perikkallur Pulpally	Manan- thavady	Pana- maram	Nalloor - thodu	Kurichiat	Cheriya- naikatty	Nadu- thana	Naikatty	Kalloorthodu
Family CYPRINIDAE	· · · · · ·			· ·				-		v	<u> </u>					
Sub Family CYPRININAE																
1. Cyprinus carpio communis	-	-	-	+	-	•	-	+	-	-	-	-	-	-	-	-
2. Puntium amphibius		-		+	-	-	-	-	+	- <u></u> +		+	-	-	-	÷
3. P. arulius arulius			-	+		-	-	-	+	+		<u>.</u>	-	-	-	-
4. P. carnaticus	+	+	+	+			_	+	+	 +	+	· •	+	+	-	-
5. P. chola				+	+	-	-	-	+	+	-	-	-	-	-	-
6. P. conchonius		_		+		-	-			- <u></u>	-	-	-	-		
7. P. melanampyx melanampyx	. +	+	+	+	+	+	+	+	+	+	+	+	+	+	+	+
8. P. melanostigma						+	-	-	-			-	-	-	-	-
9. P. micropogon	+,			+		-		*	+		-	+	-	-		-
10. P. sarana subnasutus	+	-	<u> </u>	-	-	-	-		-		-	•	-	-		-
11. P. ticto ticto	+	+	+	+	+	+	+	+	+	+	+	+	-	+	+	
12. P. ticto punctatus	-	+	-	-	-	-	<u> </u>	-	-		-	-	-	-	-	
13. P. wynaadiensis		-		·····	+	-			-	- <u> </u>		-	-			
14. Osteochilus brevidorsalis	+		-		-	-	-	~			-	-	-	-	_	-
15. O. nashii	+	+	-	-	-	-	-	•				*	-	-	+	
16. Labeo potail	+	<u> </u>				-	-	-	-		~	- ·	.	-	-	-
17. L. rohita	-	-	-		-	-	-	+	-			-		-	-	*
18. L. ariza		<u></u>	+	-		-	-	-	-	-	-	-	-	-	-	-
Sub Family : RASBORINAE			· · · · · · · · · · · · · · · · · · ·										<u></u>			·····
19. Esomus danricus	+	-	-	-	-	-	+	-	-	- 1.	-	-		-		-
20. Barilius gatensis	+	+	+	+	+	+	+	+	+	+		-	-	-		

Species	Nulpuzha	Thirunelli	Kakkari- thodu	Kabani	Vythiri	Kuppadi	Vandikadav	Perikkallur Pulpally	Manan- thavady	Pana- maram	Nalloor - thodu	Kurichiat	Cheriya- naikatty	Nadu- thana	Naikatty	Kalloorthod
21. Danio malabaricus	+	+	+	+	+	· +	+	+	+	+	-	-	-	-	<u></u>	-
22. Danio rerio	-	-	+	-	-	-	-	-	-	-	-	-	-	-	-	-
23. Rasbora daniconius daniconius	+	+	+	+	+	+	+	+ '	+	+	+	ł	+	+	+	+
24. Amblypharyngodon melettina	+	-	-	+	-	-	+	-	-	-	-	-	-	-	_	-
Sub Family : CULTRINAE			-					-				- ** *				
25. Chela laubuca	+	-	-	-	-	-	-	-	-	-	-	-	-	-	-	-
26. Salmostoma acinaces	+	-	·	+	-	-	-	-	-	-	-	-	-	-		` <i>~</i>
27. S. boopsis	-	-	-	-	-	-	-		+	+	-	-	-	-		· -
Sub Family : GARRINAE															<u></u>	
28. Garra mullya	+	+	+	+	+	+	+	+	+	+	-	-	-	-	-	-
29. G. gotyla stenorhynchus	+	-	-	+	-	-	-	-	-	-	- `	-	-	-	-	-
Family : CHANIDAE			-													
30. Channa marulius Ham.	-	-	-	+	-	-	-	-	-	-	-	-	-	-		-
31. C. orientalis	+	+	-	+	-	-		-	-	-	-	-	-	-	-	-
32. C. striatus	+	-	-	+	-	-	-	-	-	-		-	-	-	-	-
Family : CYPRINODONTIDAE					·			:								
33. Aplocheilus lineatus	+	-	-	+	-	-	-	-	-	-	+	+	-	-	-	-
Family : POECILIDAE														<u> </u>		
34. Poecilia reticulata Peters	-	-	+	-	-	-	-	-	-	-	•	-	-	-	-	-
Family : HETEROPNEUSTIDAE			· · · · · · · · · · · · · · · · · · ·													
35. Heteropneustes fossilis	+	-	-	-	-	-	-	-	-	-	-	-	-	-	-	· _

	Species	Nulpuzha	Thirunelli	Kakkari- thodu	Kabani	Vythiri	Kuppadi	Vandikadav	Perikkallur Pulpally	Manan- thavady	Pana- maram	Nalloor - thodu	Kurichiat	Cheriya- naikatty	Nadu- thana	Naikatty	Kalloorthodu
	Family : CLARIIDAE		······································	**************************************		· · · · ·			···. ··			<u> </u>			<u></u>		·····
36.	Clarias dussumieri	+	-	-		-	-	-	-	-	-	-	-	-	-	-	-
	Family : SISSORIDAE																
37.	Glyptothorax madraspatanum	, +	-	-	-	-	-	-	-	-	-	-	-	-	-	-	-
	Family : SILURIDAE																
38.	Wallago attu	+	-	-	-	-	-	-	-	-	-	-	-	-	-	-	-
39.	Ompok bimaculatus	+	-	+	+	-	-	+	-	-	-	-	-	-	-	-	÷
	Family : BAGRIDAE									-							
40.	Mystus armatus	-	-	-	-	+	-	-	-	-		-	-	-	-		+
41.	M. punctatus	÷	-	-	-	-	-	-	-	-	-		-	-	-	-	-
42.	M. montanus	-	- -	-		-	-	-	-	+	+	-	-	-	-	-	-
43.	M. malabaricus	÷	-	_		-	-	-	-	+	+	-	-	_	-	-	-
44.	M. cavasius	+	-	• -	+	+		+	+	+	+	-	-	-	-	-	-
	Family : HOMALOPTERIDAE																
45.	Bhavania austr al is	-	+	-	-	· _	· _	-	-	-		- ''	-	-	-	-	-
46.	Balitora mysorensis	-	_	-	-	+	-	-	_	-	-	-	-	-	-	-	-
	Family COBITIDAE				- -								,				· · ·
	Sub Family : NOEMACHEILINAE																
47.	Noemacheilus nilgiriensis	-	-	· +		-	-	-	-	-	-	-	-	+	+	+	-
48.	N. semiarmatus	+	_	+		+	-	-	-	-	-	-	-	-	-	-	-
49.	N. sinuatus	-	-	-	-	+	-	-	-	-	-	-	-	-	-	-	-
50.	N. guentheri	-	÷	-	-	+	+	-	-	-	-	-	-	+	-	+	-
51.	N. petrubanarescui	÷	-	-	-	_	-	-	-		-	-	-	-	_ 4) .	-	-

	Species	Nulpuzha	Thirunelli	Kakkari- thodu	Kabani	Vythiri	Kuppadi	Vandikadav	Perikkallur Pulpally	Manan- thavady	Paria- maram	Nalloor - thodu	Kurichiat	Cheriya- naikatty	Nadu- thana	Naikatty	Kalloorthodu
	Sub Family : COBITINAE																
52.	Lepidocephalus thermalis	+	+	+	+	+	+	+	+	+	+	-	-	+	+	+	-
	Family : CHANDIDAE	·							····			<u> </u>	<u></u>			• 	
53.	Chanda ranga	-	-		. +	-	-	-	_	-	_	-	_	-	-	_	_
	Family : GOBIIDAE	·		-													
	Sub Family : GOBIINAE																
54.	Glossogobius giuris giuris	-	-	-			-	-	-	+	+.	-	-	-	-	-	-
	Family : NANDIDAE				<u></u>		<u></u>	······		<u> </u>	<u></u>		·····		·····	<u></u>	
55.	Pristolepis marginata	-	-	· •	+	-	-	-		-	-	-	-	-	-	-	-
	Family : MASTACEMBELIDAE		-						······								
56.	Mastacembelus armatus	+	-	-	+	+	-	-	-	+	+	-	-	-	+	+	-
	Family : NOTOPTERIDAE																
57.	Notopterus notopterus	-	-	-	+	-	-	-		-		-	-	-	-	-	-
	Family : CICHLIDAE									<u></u>							
58.	Tilapia mossambica	-	-	-	+	- '	-	-	+	+	+-	-	+	-	-	-	-
		·		·				·		-		·					

4.2.2 Chaliyar river system

A total of 50 species of 34 genera belonging to 21 families were recorded during the present study (Table 10). Most of these have already been reported from other parts of Kerala. However, the streams of Nilambur harbours four species endemic to Western Ghats (Puntius denisonii, Osteobrama bakeri Batasio travancoria and Tetraodon travancoricus) and a new species, Pangio bashai (Easa& Shaji, in Press). The earlier reports of Batasio travancoria and Tetraodon travancoricus were from Pamba river (Hora & Nair, 1941). Osteobrama bakeriwas reported only from Kottavam of Travancore (Javaram. 1981a). Tetraodon travancoricus has been recently reported from Trichur of central Kerala (Inasu, 1993). Puntius denisonii had been reported only from the High Ranges (John, 1936). The last report of occurrence of the endangered Batasio travancoria was from Anamalai. and Nelliampathy hill ranges (Silas, 1951, Menon, 1993). Hence, the present record of these species from Nilambur extends its range further to the north of Palghat gap in Western Ghats. Puntius ticto ticto, P. melanampyx, P.filamentosus, P. curmuca Garra mullya, Rasbora daniconius and Lepidocephalus thermalis were more or less uniformly distributed in Nilambur.

Doryichthys cuncalus and Euryglossa orientalis were considered to be esturine species (Talwar & Jhingran, 1991). The former was recorded from Chaliyar and Chalikkal and, the latter from Chaliyar alone during the present survey. The occurrence of these species, especially *D.cuncalus* from Chalikkal, which is a tributary of Chaliyar river indicates that hill stream could also be a good habitat for the species. However, a detailed investigation is required to confirm their presence in the hill stream areas throughout the year.

Osteochilus nashii which has been reported only from the east flowing Cauvary river system (Talwar & Jhingran.1991) was collected from two entirely different locations in Nilambur. Occurrence of this species in the western slope of Western Ghats is zoogeographically significant. *Puntius filamentosus* and *Barilius bakeri* were the most abundant species in the area. These were followed by *Puntius ticto ticto* and *Rasbora daniconius*. The endemic and endangered were the least abundant. The major problems of conservation of the fish fauna in the area are pollution and unscientific method of fishing by poisoning and dynamiting. for local consumption This could be a reason for the rarity of even the common species. Controlling these factors would ensure conservation of the diverse fish fauna of Nilambur.

4.2.3 Kunthi river system

Eleven species were collected from Silent Valley National park (Table) during the present survey. Remadevi and Indra (1986) also reported eleven species from the area. These included two new species Homaloptera pillai and Garra menoni. Menon (1987) synonymised Homaloptera pillai with Homaloptera montana without any discussion. But from the morphometric and meristic characters, it is clear that the Homaloptera pillai is different from *H. montana* The type locality of *Garramenoni* is recorded as Walakkad. in the upper reaches of Kunthi river (Remadevi and Indra, 1986). However, it was collected from Panthamthodu during the present survey which is a tributary of Bhavani river. The present survey added Puntius *melanampyx* to the fauna of Silent Valley which is present only in Neelikkal tributary of river Kunthi. The loach *Noemacheilus triangularis* from Kunthi river system showed much variation from the same species collected from other locations. Eventhough the meristic and metric characters are same, the morphological characters like colour of the body and fin show marked variation from the type species.

4.2.4 Bhavani river system

The fishes of Bhavani river system have been reported by Mukerji (1931) and Rajan (1955).Rajan (1955) recorded forty five species from the head waters of Bhavani river. The present survey is limited to Kerala part and recorded nineteen species from Bhavani river and sixteen species from Muthikkulam Siruvani area. A total of twenty four species were recorded from Bhavani river system during the present survey (Table 12). *Homaloptera menoni* Shaji & Easa is a new addition from the Siruvani area (Shaji & Easa, 1995) and *Tilapia mossambica* and *Balitora mysorensis* are new additions to Bhavani river.

4.3 DIVERSITY OF FRESH WATER FISHES

4.3.1 Kabani and Vythiripuzha

In Wayanad, both east and west flowing river systems are present. Among the fifteen locations selected for the study, Nulpuzha was the richest in terms of diversity with 32 species(Fig 6). The Kabani stood second and harbours 28 species including the endangered *Pristolepis marginatus, Channa marulius, Wallago attu* and *Lubeo ariza* The introduced species like *Cyprinus carpio* communis and *Tilapia mossambica* thrive well in Kabani than the native ones. Mananthavady and Panamaram, major drainage of Kabani harbours 19 and 18 species respectively. Thirunelli stream with clear water and rocky sub-stratum supports 13 diverse species including the endemic

	Species	Kanjira- puzha	Chalikkal	Kuruman- puzha	Maancherry	Nedum- kayam	Poovath- umkallu	Karimpuzha	Chaliyar- Edavanna	Pond at Nilambur		Kantham- para
	Family CYPRINIDAE											
	Sub Family CYPRININAE											
1.	Osteobrama bakeri	· _	+	-	-	-	-	-	-	-	-	-
2.	Osteochilus nashii	-	-	-	+	-	+		_	-	-	
3.	Puntius melanampyx melanampyx	+	-	+	-	-	-	+	-	-	+	+
4.	P. denisonii	_		-	_	-	+	-	-	-	_	<u>~</u>
5.	P. filamentosus	+	+ .	-	+	-	+	+	-	+	-	_
6.	P. amphibius	-		-	+	-	-	-	+	+	-	
7.	P. sarana subnasutus	~ .	÷	_		-	-	-	-	-	-	-
8.	P. vittatus	_	+	-	-	-	-	-	-	-	-	-
9.	P. ticto ticto	-	+ .	÷	_	+	+	-	-	+	-	-
10.	Р. сигтиса	+	+	+	+	+	-	+	-	-	-	-
11.	Tor khudree	+	-	-	+	-	-	-	-	-	-	-
	Sub Family - CULTRINAE		•									
12.	Salmostoma boopsis	-	+	-	+	-	-	-	-	-	-	-
	Sub Family - GARRINAE											
13.	Gara mullya	+	+	+	+	+	-	-	+	-	+	+
14.	G. gotyla stenorhynchus	-	-	-	+	-	-	-	-	-	-	-
15.	G. mcClellandi	-	-	-		÷			-	-	+	+

Table 10. Distribution of fishes in different locations in Chaliyar

Table 10 Contd...

	Species	Kanjira- puzha	Chalikkal	Kuruman- puzha	Maancherry	Nedum- kayam	Poovath- umkallu	Karimpuzha		Pond at Nilambur	Chooral- malai	Kantham- para
	Sub Family : RASBORINAE							<u></u>				
16.	Esomus danricus	-	+		··· -	-	+	-	-	-	-	-
17.	Rasbora daniconius daniconius	+	-	+	-	-	+	+	+	+	+	· +.
18.	Barilius bakeri	+	-	-	+	+	-	+	-	+	-	-
19.	B. gattensis		-	-	-	_	-	_	_	-	+	+
20.	Amblypharyngodon melettina	-	÷		-	-	-	_	_	-	-	-
21.	Danio malabaricus	+	-	-	+	-	+	-	<u> </u>	+	+	.+
	Family : HOMALOPTERIDAE				· · · ·			· · · · · · · · · · · · · · · · · · ·				
22.	Bhavania australis	+	-	– .	+	-	-	-	-	-	-	-
	Sub Family : NOEMACHEILINAE	· · · · · · · · · · · · · · · · · · ·			<u> </u>			· · · · · · · · · · · · · · · · · · ·			<u>, , , , , , , , , , , , , , , , , , , </u>	
23.	Noemacheilus guentheri	+		. +	+	-	-	· -	-	-	-	+
24.	N. triangularis	+	+	-	+	-	-	+	-	-	-	-
	Family : COBITIDAE											*
25.	Lepidocephalus thermalis	+	+	+	+	-	-	+	-	-	+	+
26.	Pangio bashai		+	-	-	-	-	-	~	-		
	Family : BAGRIDAE						· · · · · · · · · · · · · · · · · · ·	. <u></u> .	······			
27.	Mystus oculatus	-	-	-	-	-	-	-	-	+	-	-
28.	Batasio travancoria		+	-	-	-	-	-	<u>-</u>	-	-	-
	Family : CLARIIDAE							<u>.</u>				
29.	Clarias dussumieri dussumieri	-	-	-	-	-	-	+	-	-	-	-

Table 10 Contd...

	Species	Kanjira- puzha	Chalikkal	Kuruman- puzha	Maancherry	Nedum- kayam	Poovath- umkallu	Karimpuzha	Chaliyar- Edavanna	Pond at Nilambur	Chooral- malai	Kantham- para
	Family : HETEROPNEUSTIDAE	<u></u>						<u></u>				
30.	Heteropneustes fossilis	-	-	-	-	-	-	+	-	-	-	-
	Family : SILURIDAE									-		
31.	Ompok bimaculatus	. .	-	· , = .	-	-	-	+	-	- ¹	-	-
32.	Wallago attu			-	-	-	-	+	- ·	<u> </u>	-	-
	Family : CICHLIDAE				<u></u>						÷	
33.	Etroplus suratensis	-	+	-	-	-	-	-	- '	-	. .	-
34.	E. maculatus	_	+	-			+	+	+	-	-	-
	Family : GOBIIDAE	<u> </u>			<u> </u>							
	Sub Family : GOBIINAE											
35.	Glossogobius giuris giuris	÷	-	-	-	+	+	-	+	-	-	-
36.	Schismatogobius deranyagalai	-	-		-	+	-	+		-	- `	-
	Family : BELONTIDAE Sub Family : MACROPODINAE											
37.	Macropodus cupanus	-	+	-	-	-	-	-	-	-	-	-
	Family : HEMIRAMPHIDAE		- *		<u></u>							
38.	Hyporhamphus limbatus	-	+	-	-	-	-	-	-	-	-	-
	Family : BELONIDAE		<u> </u>	<u></u>	<u></u>	<u></u>		<u></u>	<u> </u>			
39.	Xenetodon Cancila	-	+	-	-	-	-	- .	-	-	-	-

Table 10 Contd...

	Species	Kanjira- puzha	Chalikkal	Kuruman- puzha	Maancherry		Poovath- umkallu	Karimpuzha	Chaliyar - Edavanna	Pond at Nilambur		Kantham- para
	Family : MASTACEMBELIDAE	<u> </u>					····		<u></u>	<u> </u>		
40.	Mastacembelus armatus armatus	-	.+ *	-	-	-	-	-	+	-	-	-
	Family : CHANNIDAE	······································				-						
41.	Channa striatus	-	-	-	-	-	-	+	-	-	-	-
42.	C. marulius Ham.	-	+	-	-	-	-		-	-	-	
43.	C. orientalis	+	+	-	-	+		-	-	_		
	Family : CHANDIDAE								<u></u>			·····
44.	Chanda thomassi	+	+	-	-	-	+	-	_	-	-	-
	Family : TETRAODONTIDAE			······································								. <u></u>
45.	Tetraodon travancoricus	-	+	-	-	~	-	-	_	-	-	-
	Family CYPRINODONTIDAE	<u>, , , , , , , , , , , , , , , , , , , </u>						<u></u>				
46.	Aplocheilus lineatus	-	+	-	-	+	-	+	-	-	-	-
	Family : NANDIDAE											
47.	Pristolepis marginata	+	+	+	+	+	-	-	-	-	-	-
	Family : SOLEIDAE											
48.	Euryglossa orientalis	-	-	-	-	-	-	-	+	-	-	-
	Family : SYNGNATHIDAE								_			
49.	Dorichthys cuncalus	_	+	-	-	-	-	-	+	· _	-	-
	Family : ANGUILLIDAE											
50.	Anguilla bengalensis bengalensis	-	-	-		-	-	+	-	-	-	-

* Danio malabaricus considered as a valid species (Jayaram, 1991) instead of synonymising it with D. aequeipinnatus (Hora and Law, 1941)

	Described	(T) 1			D 1 1.			N. 1.1.1 . 1	D- 41		77 (1)	*** 1 1 1	
Species	Poonchola	Thonda- kulam	Thodu after Thonda- thodu	Valiya para- thodu	Panchali thodu	Poochi- para- thodu	Kumma- than- thodu	Neelikkal	Pathra- kadavu	Ambala- para- thodu	at Sirendri	Walakadu	Cheriya walakadu
Family CYPRINIDAE	, ., ., ., ., ., ., ., ., ., ., ., ., .,												
Sub Family CYPRININAE													
Puntius melanampyx		-	-	-	-	-	-	+	-	-	- ·	-	-
Barilius gatensis	+	+	-	-	+	-	-	-	-	-	-	+	-
Sub Family : GARRINAE													
Garra mullya	-	-	-	-	-	+	-	-	-	-	+	-	-
Family : HOMALOPTERIDAE													
Sub Family : HOMALOPTERINAE													
Homaloptera montana		+	-	-	-		+	+	+		-		+
Homaloptera pillai	-	- ,	-	-	-	-		+	-	-	-	-	-
Sub Family : NOEMACHELINAE													
Noemacheilus triangularis	-	-	-	-	+	-	-	-	-	-	+	-	+
N. Guentheri	-	+	· +	+	. +	-	-	-	-	-	+	-	-
Family : CHANNIDAE					-								
Channa gachua	-	-	-	-	-	-	· _	-	-	-	+	-	-
Family : SISSORIDAE													
Glyptothorax annandalei	-	-	-	-	· _	-	-	-	+	-	-	-	-
Family : ANGUILLIDAE													
, Anguilla bengalensis	-	-	-	-	-	-	-	-	-	-	+	-	-
	Family CYPRINIDAESub Family CYPRININAEPuntius melanampyxBarilius gatensisSub Family : GARRINAEGarra mullyaFamily : HOMALOPTERIDAESub Family : HOMALOPTERIDAESub Family : HOMALOPTERINAEHomaloptera montanaHomaloptera pillaiSub Family : NOEMACHELINAENoemacheilus triangularisN. GuentheriFamily : SISSORIDAEGlyptothorax annandaleiFamily : ANGUILLIDAE	Family CYPRINIDAESub Family CYPRININAEPuntius melanampyxPuntius gatensisHarilius gatensis+Sub Family : GARRINAEGarra mullyaGarra mullyaFamily : HOMALOPTERIDAESub Family : HOMALOPTERINAEHomaloptera montanaHomaloptera pillaiSub Family : NOEMACHELINAENoemacheilus triangularisN. GuentheriFamily : CHANNIDAEChanna gachuaFamily : SISSORIDAEGlyptothorax annandaleiFamily : ANGUILLIDAE	SpecieskulamFamily CYPRINIDAESub Family CYPRININAEPuntius melanampyx-Puntius gatensis+Barilius gatensis+Sub Family : GARRINAE-Garra mullya-Family : HOMALOPTERIDAE-Sub Family : HOMALOPTERINAE-Homaloptera montana-Homaloptera pillai-Sub Family : NOEMACHELINAE-Noemacheilus triangularis-N. Guentheri-Family : CHANNIDAE-Channa gachua-Family : SISSORIDAE-Glyptothorax annandalei-Family : ANGUILLIDAE-	Specieskulamafter Thonda- thoduFamily CYPRINIDAESub Family CYPRININAEPuntius melanampyxBarilius gatensis++Sub Family: GARRINAEGarra mullyaFamily: HOMALOPTERIDAESub Family: HOMALOPTERINAEHomaloptera montana-+-Homaloptera pillaiSub Family: NOEMACHELINAENoemacheilus triangularisPamily: SISSORIDAEGluptothorax annandaleiFamily: ANGUILLIDAE	Specieskulamafter Thondapara- ThondaFamily CYPRINIDAESub Family CYPRININAEPuntius melanampyxBartlius gatensis++Sub Family : GARRINAEGarra mullyaFamily : HOMALOPTERIDAESub Family : HOMALOPTERINAEHomaloptera montana-+Noemacheilus triangularisN. Guentheri-+++Family : SISSORIDAEGluptothorax annandaleiFamily : ANGUILLIDAE	Specieskulamafter Thondapara thoduthoduFamily CYPRINIDAESub Family CYPRININAEPuntius melananpyxBarilius gatensis++Barilius gatensis++Sub Family : GARRINAEGarra mullyaFamily : HOMALOPTERIDAESub Family : HOMALOPTERINAEHomaloptera montana-+Noemacheilus triangularisN. Guentheri-+++Family : SISSORIDAEFamily : SISSORIDAEGuptothorax annandaleiFamily : ANGUILLIDAE	Specieskulam anter Thonda-anter para- thodupara- thoduFamily CYPRINIDAESub Family CYPRININAEPuntius melanampyxBarilius gatensis++Barilus gatensis++Sub Family CARRINAEGara mullya+-Sub Family : HOMALOPTERIDAE+Sub Family : HOMALOPTERINAEHomaloptera montana-+Noemachetlus triangularisN. Guentheri-+++Family : SISSORIDAEFamily : SISSORIDAE- <td>Specieskulam rhoda thoduafter rhoda thodupara- thoduthan- thoduFamily CYPRINIDAESub Family CYPRININAEPuntius metanampyxBartius gatensts++Sub Family : GARRINAE<td>Specieskulam ander thoduafter para- thodupara- thoduthan- thoduFamily CYPRINIDAESub Family CYPRININAEPuntlus melanampyx+Barilius gatensis++Barilus gatensis+++Barilus gatensis+++Barilus gatensis+Sub Family: GARRINAEGarta mullya<!--</td--><td>Specieskulan thodu thodu thodupara- thoduthan- thodukadavuFamily CYPRINIDAESub Family CYPRININAEPuntius melanampyx+-Bartitus gatensis++-Bartitus gatensis+++-Bartitus gatensis+++-Bartitus gatensis+++-Sub Family : GARRINAEGara mullya<td< td=""><td>Specieskulan thond thodu thodu thodubrain thodu thoduthan- thodukadavu para- thoduFamily CYPRINIDAE</br></td><td>Specieskulan ninonda- thodu thodu hodupara- thodu hoduthan- thodu hodukular than- thodupara- at at hodukular than- thodupara- than- than- thodukular than-<b< td=""><td>Species kulan nafter body para- body thou- body body body kudaw para- body att body Fundy CYPRINIDAE </td></b<></br></td></td<></td></td></td>	Specieskulam rhoda thoduafter rhoda thodupara- thoduthan- thoduFamily CYPRINIDAESub Family CYPRININAEPuntius metanampyxBartius gatensts++Sub Family : GARRINAE <td>Specieskulam ander thoduafter para- thodupara- thoduthan- thoduFamily CYPRINIDAESub Family CYPRININAEPuntlus melanampyx+Barilius gatensis++Barilus gatensis+++Barilus gatensis+++Barilus gatensis+Sub Family: GARRINAEGarta mullya<!--</td--><td>Specieskulan thodu thodu thodupara- thoduthan- thodukadavuFamily CYPRINIDAESub Family CYPRININAEPuntius melanampyx+-Bartitus gatensis++-Bartitus gatensis+++-Bartitus gatensis+++-Bartitus gatensis+++-Sub Family : GARRINAEGara mullya<td< td=""><td>Specieskulan thond thodu thodu thodubrain thodu thoduthan- thodukadavu para- thoduFamily CYPRINIDAE</br></td><td>Specieskulan ninonda- thodu thodu hodupara- thodu hoduthan- thodu hodukular than- thodupara- at at hodukular than- thodupara- than- than- thodukular than-<b< td=""><td>Species kulan nafter body para- body thou- body body body kudaw para- body att body Fundy CYPRINIDAE </td></b<></br></td></td<></td></td>	Specieskulam ander thoduafter para- thodupara- thoduthan- thoduFamily CYPRINIDAESub Family CYPRININAEPuntlus melanampyx+Barilius gatensis++Barilus gatensis+++Barilus gatensis+++Barilus gatensis+Sub Family: GARRINAEGarta mullya </td <td>Specieskulan thodu thodu thodupara- thoduthan- thodukadavuFamily CYPRINIDAESub Family CYPRININAEPuntius melanampyx+-Bartitus gatensis++-Bartitus gatensis+++-Bartitus gatensis+++-Bartitus gatensis+++-Sub Family : GARRINAEGara mullya<td< td=""><td>Specieskulan thond thodu thodu thodubrain thodu thoduthan- thodukadavu para- thoduFamily CYPRINIDAE</br></td><td>Specieskulan ninonda- thodu thodu hodupara- thodu hoduthan- thodu hodukular than- thodupara- at at hodukular than- thodupara- than- than- thodukular than-<b< td=""><td>Species kulan nafter body para- body thou- body body body kudaw para- body att body Fundy CYPRINIDAE </td></b<></br></td></td<></td>	Specieskulan thodu thodu thodupara- thoduthan- thodukadavuFamily CYPRINIDAESub Family CYPRININAEPuntius melanampyx+-Bartitus gatensis++-Bartitus gatensis+++-Bartitus gatensis+++-Bartitus gatensis+++-Sub Family : GARRINAEGara mullya <td< td=""><td>Specieskulan thond thodu thodu thodubrain thodu thoduthan- thodukadavu para- thoduFamily CYPRINIDAE</br></td><td>Specieskulan ninonda- thodu thodu hodupara- thodu hoduthan- thodu hodukular than- thodupara- at at hodukular than- thodupara- than- than- thodukular than-<b< td=""><td>Species kulan nafter body para- body thou- body body body kudaw para- body att body Fundy CYPRINIDAE </td></b<></br></td></td<>	Specieskulan thond thodu thodu thodubrain thodu thoduthan- thodukadavu para- 	Specieskulan 	Species kulan nafter body para- body thou- body body body kudaw para- body att body Fundy CYPRINIDAE

Table 11. Distribution of fishes in different locations in streams of Silent Valley National Park

Species	Bhavani at Mukkali	Anawai	Meppathur	Kalkandi	Thavalam	Chin- dakki	Kizhe- Chindakki	Pattiyar	Dam site	Siru- vani	Sinkapara thodu	Kerala- medu	Panthan- thodu
Family CYPRINIDAE													
Sub Family CYPRININAE													
Osteochilus nashii	+	-	-	-		-	بد		-	-	-	-	-
Puntius melanampyx	+	-	-	-	-	+	+	+	+	+	-	+	-
P. filamentosus	-	-	-	-	+	+	+	-	-	-	-	-	-
P. dorsalis	-	-	-	-	-	-	-	-	-	-	-	÷	-
Sub Family : GARRINAE								<u> </u>					
Garra mullya	-	-		+	-	+	+	-	+	-	+	-	+
G. gotyla stenorhynchus	+	+	-	-	-	+	+	-	+	-	-	-	-
G. menoni	-	-	-	-	-	-	-	-	-	-	+		+
Sub Family : RASBORINAE					,								
Barilius gatensis	+	+	+	-	+	-	+	-	+	-	+	+	+
Danio aequeipinnatus	+	-	-	-	+	-	-	-	· 	-		-	-
Rasbora daniconius	+ ·	-	·	+	+	+	+	-	-	-	-	+	-
Sub Family : CULTRINAE													
Salmostoma acinaces	-	-	-	-	+	+	_	-	-	-	-	-	-
Family : HOMALOPTERIDAE													
Sub Family : HOMALOPTERINAE													
Bhavania australis	+	-	-	-	-	+	-	-	-	+	-	- ·	-
Balitora mysorensis	-	-	-	-	-	-	-	-	-	-	+	+	-
	Family CYPRINIDAESub Family CYPRININAEOsteochilus nashiiPuntius melanampyxP. filamentosusP. dorsalisSub Family : GARRINAEGarra mullyaG. gotyla stenorhynchusG. menoniSub Family : RASBORINAEBarilius gatensisDanio aequeipinnatusRasbora daniconiusSub Family : CULTRINAESalmostoma acinacesFamily : HOMALOPTERIDAE	Speciesat MukkaliFamily CYPRINIDAESub Family CYPRININAEOsteochilus nashii+Puntius melanampyx+P. filamentosus-P. dorsalis-Sub Family : GARRINAE-Garra mullya-G. gotyla stenorhynchus+G. menoni-Sub Family : RASBORINAE+Barilius gatensis+Panio aequeipinnatus+Sub Family : CULTRINAE-Sub Family : HOMALOPTERIDAE-Sub Family : HOMALOPTERINAE+Bhavania australis+	Speciesat MukkaliFamily CYPRINIDAESub Family CYPRININAEOsteochilus nashii+-Puntius melanampyx+-P. filamentosusP. dorsalis-Sub Family : GARRINAEGarra mullya-G. gotyla stenorhynchus++G. menoniSub Family : RASBORINAEBarilius gatensis++Danio aequeipinnatus++Sub Family : CULTRINAESub Family : HOMALOPTERINAEBhavania australis++-Sub Family : HOMALOPTERINAEBhavania australis+	Speciesat MukkaliFamily CYPRINIDAESub Family CYPRININAEOsteochilus nashti+-Puntius melanampyx+-P. filamentosusP. dorsalisSub Family : GARRINAEGarra mullyaG. gotyla stenorhynchus+++G. menoniSub Family : RASBORINAEBarilius gatensis+++Danio aequeipinnatus+-Sub Family : CULTRINAESalmostoma acinacesFamily : HOMALOPTERIDAEBhavania australis++ <tr< td=""><td>Speciesat MukkaliFamily CYPRINIDAESub Family CYPRININAEOsteochilus nashii+-Puntius melanampyx+-P. filamentosusP. dorsalisSub Family: GARRINAEGarra mullyaG. gotyla stenorhynchus++-G. menoni-Sub Family: RASBORINAEBarilius gatensis++-Danio aequeipinnatus++-Sub Family: CULTRINAESalmostoma acinaces-Sub Family: HOMALOPTERIDAEBhavania australis+-Sub Family: HOMALOPTERINAE</td><td>Speciesat MukkaliFamily CYPRINIDAESub Family CYPRININAEOsteochilus nashti+Puntius melanampyx+P. filamentosusP. forsalisSub Family : GARRINAEGarra multyaG. gotyla stenorhynchus++-G. menoniSub Family : RASBORINAEBartlius gatensis+++Danio aequeipinnatus+-Sub Family : CULTRINAESalmostoma acinaces-Sub Family : HOMALOPTERINAEBhavania australis++-Sub Family : HOMALOPTERINAE<td>Species at Mukkali dakki Family CYPRINIDAE -</td><td>Speciesat Mukkalidakki ChindakkiFamily CYPRINIDAESub Family CYPRININAE+Osteochilus nashii+Puntius melanampyx+++P. filamentosus+++P. dorsatis++P. dorsatis++G. gotyla stenorhynchus++++G. menoni+++Sub Family : RASBORINAE++++Barilius gatensis+++Sub Family : CULTRINAE+++++-Sub Family : HOMALOPTERIDAE++Barania australis++++-Sub Family : HOMALOPTERINAE+++-Barania australis+++-Sub Family : HOMALOPTERINAE+++-Sub Family : HOMALOPTERINAE+++-Sub Family : HOMALOPTERINAE+</td><td>Species at Mukkahi dakki Chindakki Family CYPRINIDAE -<td>Species At Mukkali At Mukkali At Mukkali At At</br></td><td>Species at Mukkah at mukkah dakk Chindakki sitte vani Family CYPRINIDAE Sub Family CYPRININAE Sub Family CYPRININAE -</td><td>Species at Mukkail dakki Chindakki site vani thodu Family CYPRINIDAE Family CYPRININAE Sub Family CARRINAE Sub F</td><td>Species at Adakka Chindakki site vani chodu medu Family CYPRINIDAE Sub Family CAPRINAE Sub Family CAP</td></td></td></tr<>	Speciesat MukkaliFamily CYPRINIDAESub Family CYPRININAEOsteochilus nashii+-Puntius melanampyx+-P. filamentosusP. dorsalisSub Family: GARRINAEGarra mullyaG. gotyla stenorhynchus++-G. menoni-Sub Family: RASBORINAEBarilius gatensis++-Danio aequeipinnatus++-Sub Family: CULTRINAESalmostoma acinaces-Sub Family: HOMALOPTERIDAEBhavania australis+-Sub Family: HOMALOPTERINAE	Speciesat MukkaliFamily CYPRINIDAESub Family CYPRININAEOsteochilus nashti+Puntius melanampyx+P. filamentosusP. forsalisSub Family : GARRINAEGarra multyaG. gotyla stenorhynchus++-G. menoniSub Family : RASBORINAEBartlius gatensis+++Danio aequeipinnatus+-Sub Family : CULTRINAESalmostoma acinaces-Sub Family : HOMALOPTERINAEBhavania australis++-Sub Family : HOMALOPTERINAE <td>Species at Mukkali dakki Family CYPRINIDAE -</td> <td>Speciesat Mukkalidakki ChindakkiFamily CYPRINIDAESub Family CYPRININAE+Osteochilus nashii+Puntius melanampyx+++P. filamentosus+++P. dorsatis++P. dorsatis++G. gotyla stenorhynchus++++G. menoni+++Sub Family : RASBORINAE++++Barilius gatensis+++Sub Family : CULTRINAE+++++-Sub Family : HOMALOPTERIDAE++Barania australis++++-Sub Family : HOMALOPTERINAE+++-Barania australis+++-Sub Family : HOMALOPTERINAE+++-Sub Family : HOMALOPTERINAE+++-Sub Family : HOMALOPTERINAE+</td> <td>Species at Mukkahi dakki Chindakki Family CYPRINIDAE -<td>Species At Mukkali At Mukkali At Mukkali At At</br></td><td>Species at Mukkah at mukkah dakk Chindakki sitte vani Family CYPRINIDAE Sub Family CYPRININAE Sub Family CYPRININAE -</td><td>Species at Mukkail dakki Chindakki site vani thodu Family CYPRINIDAE Family CYPRININAE Sub Family CARRINAE Sub F</td><td>Species at Adakka Chindakki site vani chodu medu Family CYPRINIDAE Sub Family CAPRINAE Sub Family CAP</td></td>	Species at Mukkali dakki Family CYPRINIDAE -	Speciesat Mukkalidakki ChindakkiFamily CYPRINIDAESub Family CYPRININAE+Osteochilus nashii+Puntius melanampyx+++P. filamentosus+++P. dorsatis++P. dorsatis++G. gotyla stenorhynchus++++G. menoni+++Sub Family : RASBORINAE++++Barilius gatensis+++Sub Family : CULTRINAE+++++-Sub Family : HOMALOPTERIDAE++Barania australis++++-Sub Family : HOMALOPTERINAE+++-Barania australis+++-Sub Family : HOMALOPTERINAE+++-Sub Family : HOMALOPTERINAE+++-Sub Family : HOMALOPTERINAE+	Species at Mukkahi dakki Chindakki Family CYPRINIDAE - <td>Species At Mukkali At Mukkali At Mukkali At At</br></td> <td>Species at Mukkah at mukkah dakk Chindakki sitte vani Family CYPRINIDAE Sub Family CYPRININAE Sub Family CYPRININAE -</td> <td>Species at Mukkail dakki Chindakki site vani thodu Family CYPRINIDAE Family CYPRININAE Sub Family CARRINAE Sub F</td> <td>Species at Adakka Chindakki site vani chodu medu Family CYPRINIDAE Sub Family CAPRINAE Sub Family CAP</td>	Species At Mukkali At 	Species at Mukkah at mukkah dakk Chindakki sitte vani Family CYPRINIDAE Sub Family CYPRININAE Sub Family CYPRININAE -	Species at Mukkail dakki Chindakki site vani thodu Family CYPRINIDAE Family CYPRININAE Sub Family CARRINAE Sub F	Species at Adakka Chindakki site vani chodu medu Family CYPRINIDAE Sub Family CAPRINAE Sub Family CAP

Table 12. Distribution of fishes in different locations in Bhavani river

Table 12 Contd.....

Species	Bhavani at Mukkali	Anawai	Meppathur	Kalkandi	Thavalam	Chin- dakki		Pattiyar	Dam site	Siru- vani	Sinkapara thodu	Kerala- medu	Panthan- thodu
14. Homaloptera menoni	_	-	<u> </u>	-	÷	-		+		-	-	-	_
Sub Family : NOEMACHELINAE		<u> </u>	, <u>1997 - 1997</u>			<u></u>			· <u> </u>			<u></u>	
15. Noemacheilus guentheri	+	-	+	-	-	-	-	+	+	+	+	+	+
16. N. denisoni	+	-	-	+		-	· _		+	+	+	-	-
17. N. semiarmatus	+	-		+	-	+	+	+	-	+	-		~
18. N. monilis	+	_	-	+	-	-	-	+	_	· _	-	÷	-
Family : COBITIDAE							<u> </u>				, <u> </u>		
Sub Family : COBITIDAE													
19. Lepidocephalus thermalis	-		-	-	+	+	+	-	-	-	-	+	+
Family : GOBIIDAE	<u> </u>			-				· ·				<u></u>	<u> </u>
Sub Family : GOBIINAE													
20. Glossogobius giuris	-	-	-	-	+	-	-	-	-	-	-	-	-
Family : MASTACEMBELIDAE											<u></u>		<u>,,,,,,,,,,,,,,,,</u> ,,,,,,,,,,,,,,,,,,,,
21. Mastacembelus armatus	+	-	-	-	+	-	-	-	-	-	-	-	-
Family : CYPRINIDONTIDAE			<u></u>				. <u></u>			······································	<u></u>	<u> </u>	·····
22. Aplocheilus lineatus	+	-	-	-	+	+	+	-	-	-	· _	~	-
Family : CICHLIDAE							·····				, <u> </u>		<u></u>
23. Tilapiā mossambica	-	-	-	+	-	+	+	- 1	-	-	-	-	-
Family : BAGRIDAE	<u> </u>	•••••••••••••••••••••••••••••		<u></u>		<u> </u>	<u> </u>				<u></u>		
24. Mystus armatus	. -	-	-	-	-	-	-	~ .	-	-	-	+	-

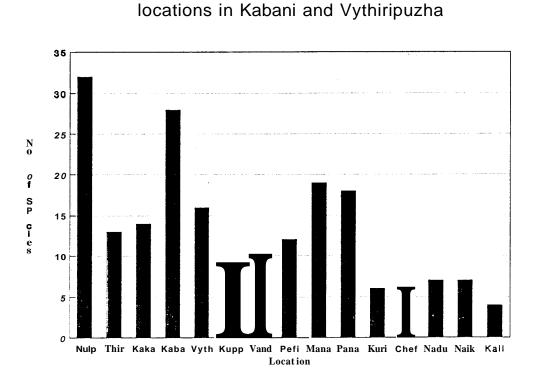
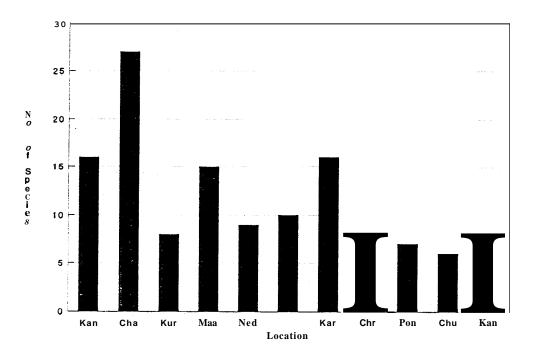


Fig.6 Fish diversity in collection

Fig.7 Fish diversity in collection locations in Chaliyar river



Puntius ticto punctatus. Eventhough Kakkarithodu is a small stream, 14 species were recorded during the study. These include *Noemacheilus nilgiriensis*, a new addition to the fish fauna of Kerala.

The diversity of fish fauna in the west flowing stream in Wayanad was low compared to the east flowing Kabani and its tributaries (16 species). Vythiripuzha supports endemics like *Noemacheilus sinuatus* and *Puntius wynaadensis*, and the endangered *Balitora mysorensis*.

Diversity of fishes in Nulpuzha, only a tributary of Kabani, could be attributed to the diverse habitat, high canopy value and least disturbance. Moreover, there is no habitation along the river Nulpuzha unlike the other tributaries.

4.3.2 Chaliyar river system

The number of species collected from the ten locations in Chaliyar and its tributaries is given in Figure 7. Of these, Chalikkal tributary is richest with 26 species. These include four endemics recorded from Kerala (*Tetraodon travancoricus,Batasio travancoria, Osteobrama bakeri* and the new species *Pangiobashai*). Kanjirapuzha with 16 species stood second. Karimpuzha and Maancheny had 15 species each. Maancherry harbours the *Osteochilus nashii* which was reported earlier only from the east flowing river system. Eventhough the fish fauna in the upper reaches of Maancherry is diverse, it was comparatively less in the lower reaches at Nedumkayam. Mystus *oculatus* was recorded only from the pond near Karimpuzha.

The Chaliyar river supports only seven species including the esturine *Euryglossa orientalis* and *Doricthys cuncalus*. Perhaps the presence of esturine species may be due to the proximity to sea. The high rate of disturbance and the absence of diverse habitat may be the reason for poor diversity in Chaliyar river. Chalikkal with clear water, diverse habitat and with comparatively less disturbance rich and diverse.

4.3.3 Kunthi river system

The Kunthi river system in Silent Valley National park is the only area with least number of fishes. Among the sites studied, the stream at Sirendhri (5species)harbours maximum number of species (Fig. 8). All the streams are undisturbed with diverse habitats. The water quality parameters were within the optimal ranges. High altitude, rapid water falls and high flow rate (3-5) may be the reason for the poor representation of fish fauna in this region.

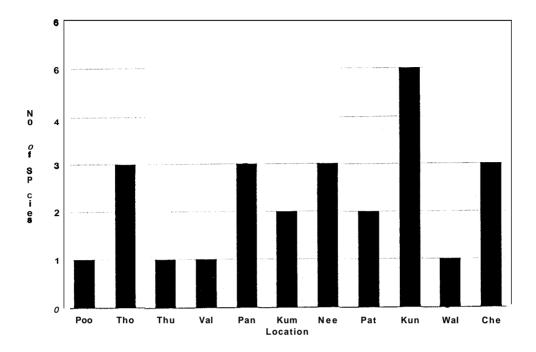
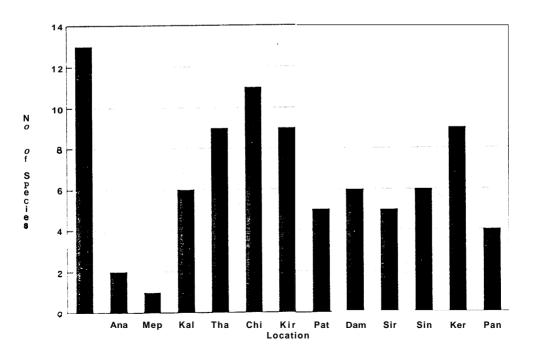


Fig. 8 Fish diversity in collection locations in Kunthi river

Fig.9 Fish diversity in collection locations in Bhavani river



The tributaries, Poochiparathodu and Ambalaparathodu are seasonal. The low fish diversity in Kunthi river may be due to high gradient, high altitudinal variation and high flow rates in part of the tributaries and the absence of diverse and preferred habitat.

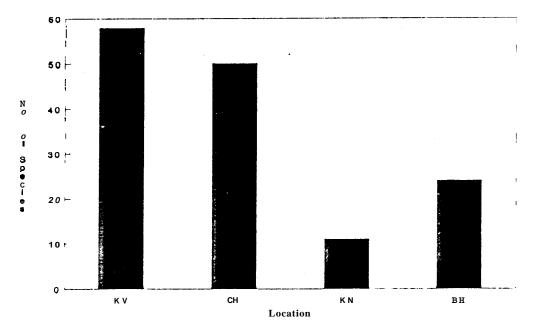
4.3.4 Bhavani river system

Bhavani river near habitations had only thirteen species (Fig. 9). Thavalam area harbours nine species. The diversity in habitat, least disturbance and basin width may be the reason for the diversity in Bhavani. In Muthikkulam - Siruvani area, Keralameduthodu is richer than other streams and (9species) had *Noemacheilus monilis*, which is found only in Bhavani river system, and the endangered *Balitora mysorensis*.

4.4 FISHES OF THE NILGIRI BIOSPHERE RESERV - AN OVERVIEW

The number of species collected from different drainage systems is shown in Figure 10. A total of 91 species belonging to 24 families and 46 genera were collected during the survey (Table 13). Most of them are widely distributed throughout its range and occur evenly in all streams in the study area. Rasbora daniconius, Channa striatus, C. orientalis, Esomus danricus, Barilius gatensis, Danio aequeipinnatus, Puntius amphibius, P. chola, P. conchonius, Chela laubuca, Crossocheilus latius latius, Garra mullya Lepidocephalus thermalis, Mystus cavasius, Ompok bimaculatus, Wallago attu, Heteropnuestes fossilis, Hyporhamphus limbatus, Xenen todon cancila, Poecilia reticulata, Chanda ranga. Etroplus suratensis, E. maculatus, Glossogobius giuris giuris, Mastacernbelus armatus armatus, Macropodus cupanus, Notopterus notopterus. Euryglossa orientalis, Anguilla bengalensis bengalensis and Doryichthys cuncalus have wide distribution extending up to North India, Pakistan, Bangladesh, Myanmar, Sri Lanka and Andaman and Nicobar islands (Jayaram 1981a and Talwar & Jhingran 1991). Labeo potail, Danio (Brachydanio) rerio, Noernacheilus petrubanarescui, Osteochilus brevidorsalis and Schismatogobius deraniyagalai are new additions to the fresh waters of Kerala. Cyprinus carpio communis, Poecilia reticulata, Tilapia mossambica are exotic species introduced to Kerala and are thriving well than the native ones. *Labeo rohita*, the native of North Indian rivers and introduced to South India, thrives well and supports the fisheries of Wayanad along with Cyprinus carpio communis. The members under the family Homalopteridae

Fig.10 Fish diversity in different river systems in NBR - Kerala part



KV - Kabani & Vythiripuzha CH - Chaliyar KN - Kunthi BH - Bhavani

Family: ANGUILLIDAE 1. Anguilla bengalensis bengalensis (Gray) Family: NOTOPTERIDAE 2. Notopterus notopterus (Pallas.) Family CYPRINIDAE Sub Family: CYPRININAE 3. Cyprinus carpio communis (Linnaeus) Puntius amphibius (Valenciennes) 4 5. P. arulius arulius (Jerdon) 6. P. carnaticus (Jerdon) 7. P. chola (Hamilton-buchanan) 8. P. curmuca (Hamilton-Buchanan) P. conchonius (Hamilton-Buchanan) 9. 10. P. denisonii (Day) 11. P. dorsalis (Jerdon) 12. P. filamentosus (Valenciennes) 13. P. melanampux melanampux (Day) 14. P. melanostigma (Day) 15. P. micropogon (Valenciennes) 16. P. sarana subnasutus (Valenciennes) 17. P. ticto ticto (Hamilton-Buchanan) 18. P. ticto punctatus (Day) 19. P. uynaadensis (Day) 20. Osteobrama bakeri Day 21. Osteochilus (Kantaka) brevidorsalis (Day) 22. O. (Osteocheilichthys) nashii (Day) 23.Tor khudree (Sykes) Labeo ariza (Hamilton-Buchanan) 24. 25. L. potail (Sykes) 26. L. rohita (Hamilton-Buchanan)

Table 13. List of Freshwater Fishes in Kerala Part of Nilgiri BiosphereReserve

Table 13 contd.

	Sub Family: RASBORINAE
27.	Esomus danricus (Hamilton-Buchanan)
28.	Barilus gatensis (Valenciennes)
29.	Barilius bakeri Day
30.	Danio aequipinatus (McClelland)
31.	Danio malabaricus (Jerdon)
32.	Danio (Brachydanio) rerio (Hamilton-Buchanan)
33.	Rasbora daniconius daniconius (Hamilton-Buchanan)
34.	Amblypharyngodon melettinus (Valenciennes)
	Sub Family: CULTRINAE
35.	Chela laubuca (Hamilton-Buchanan)
36.	Salmostoma acinaces (Valenciennes)
37.	S. boopis (Day)
	Sub Family: GARRINAE
38.	Crossocheilus latius latius (Hamilton-Buchanan)
39.	Garra mullya (Sykes)
40.	G. mcClellandi (Jerdon)
41.	G. gotyla stenorhynchus (Jerdon)
42.	G. menoni Remadevi and Indra
	Family: HOMALOPTERIDAE
43.	Bhavania australis (Jerdon)
44.	Balitora mysorensis (Hora)
45.	Homaloptera pillai Indra and Remadevi
46.	H. menoni shaji and Easa
47.	H. montana Herre
	Sub Family: NOEMACHEILINAE
48.	Noemacheilus denisoni denisoni Day
49.	N. monilis Hora
50.	N. petrubanarescui Menon
51.	N. triangularis triangularis (Day)
52.	N. nilgiriensis (Menon)
53.	N. semiarmatus Day
54.	N. sinuatus Day

Table 13 contd.

55.	N. guentheri Day
	Family : Cobitidae
	Sub Family: Cobitinae
56.	Pangio bashai (Easa and shaji)
57.	Lepidocephalus thermalis (Valenciennes)
	Family: BAGRIDAE
58.	Batasio travancoria Hora and Law
59.	Mystus occulatus (Valenciennes)
60.	Mystus armatus (Day)
61.	M. punctatus (Jerdon)
62.	M. montanus (Jerdon)
63.	M. malabaricus (Jerdon)
64.	M. cavasius (Hamilton-Buchanan)
	Family: SILURIDAE
65.	Ompok bimaculatus (Bloch)
66.	Wallago attu (Schneider)
	Family: SISORIDAE
67.	Glyptothorax anamalaiensis Silas
68.	G. madraspatanum (Day)
69.	G. annadalei Hora
	Family: HETEROPNEUSTIDAE
70.	Heteropneustes fossilis (Bloch)
	Family: CLARIIDAE
71.	Clarias dussumieri Valenciennes
	Family: HEMPHIRAMPHIDAE
72.	Hyporhamphus limbatus (Valenciennes)
	Family: BELONIDAE
73.	Xenentodon cancila (Hamilton-Buchanan)
	Family: CYPRINODONTIDAE
74.	Aplocheilus lineatus (Valenciennes)
	Family: POECILIDAE
75.	Poecilia (Lebistes) reticulata (Peters)

Table 13 contd.

	Family: SYNGNATHIDAE
76.	Doryicthys cunalus (Hamilton-Buchanan)
	Family: CHANDIDAE
77.	Chanda thomassi (Day)
78.	C. ranga (Hamilton-Buchanan)
	Family: NANDIDAE
79.	Pristolepis marginata (Jerdon)
	Family: CICHLIDAE
80.	Tilapia mossambica Peters.
81.	Etroplus suratensis (Bloch)
82.	E. maculatus (Bloch)
	Family: GOBIIDAE
	Sub Family: GOBIINAE
83.	Glossogobius giuris giuris (Hamilton-Buchanan)
84.	Schismatogobius deranyagalai Pethiyagoda and Kottelat
	Family: BELONTIDAE
85.	Macropodus cupanus (Valenciennes)
	Family: CHANNIDAE
86.	Channa marulius (Hamilton-Buchanan)
87.	C. orientalis (Bloch and Schneider)
88.	C. striatus (Bloch)
	Family: MASTACEMBELIDAE
89.	Mastacembelus armatus armatus (Lacepede)
	Family: SOLEIDAE
90.	Euryglossa orientalis (Bloch and Schneider)
	Family: TETRADONTIDAE
91.	Tetraodon travancoricus Hora and Nair

and Cobitidae and other species like Mystus armatus, M. montana, Puntius carnaticus, P. wynaadensis, P. ticto purictatus, P. meianostigma, P. denisonii, P. curmuca P. sarana subnasutus. P. melanampyx melanampyx, P. arulius arulius, P. filamentosus, Batasio travancoria Tetraodon travancoricus. Glyptothorax annandaelei Garra mcClellandi, G. menoni Barilius bakeri Osteochilus nashii, O. brevidorsalis and Osteobrama bakeri are endemic to the freshwaters of Western Ghats. Among these, Batasio travancoria Tetraodon travancoria Tetraodon travancoria Tetraodon travancoricus, Osteobrama bakeri and Puntius denisonii were reported to be endemic to Travancore region of Kerala (Day, 1878).Recently, Inasu (1993) reported Tetraodon travancoricus from Trichur of Central Kerala. Batasio travancoria has been reported from Anamalai and Nelliampathy hill ranges (Silas 1952). The present survey indicates the occurrence of these species in the streams of Nilambur Reserve Forests indicating its range of extension to north of Palghat gap.

Silurus wynaadensis. Oryzias melanostigma Clarias dissumieri dayii, Noemacheilus striatus were earlier reported from Wayanad (Day, 1878). However, these could not be located during the present survey. Since the type locality of these could not be traced, it is possible that these are confined to a small part of the river or are very few in number. Euryglossa orientalis, Doryichthys cuncalus and Schismatogobius deraniyagalai are primarily esturine. But their occurrence in the upper reaches of Chaliyar river system prove that the hill streams are also a good habitat for these fishes. The genus Schismato gobius is recently reported from Sri Lanka (Kottelat and Pethiyagoda, 1989) and this is new genus to India.

The list includes four endangered species viz. *Balitora mysorensis, Pristolepis marginatus, Batasio travancoria* and *Tetraodon travancoricus* (Menon. 1993). *Pangio bashai* Easa and Shaji (in Press) and *Homaloptera menoni* Shaji and Easa 1995. are new description from the study area.

4.5 NEW DESCRIPTIONS

During the present survey. two new species were also collected. *Pangio bashai* Easa & Shaji was obtained from Chalikkal tributary of river Chaliyar in Nilambur. *Homaloptera menoni* Shaji & Easa was collected from Indekkuthodu of Siruvani in Muthikkulam. The two species are described in detail.

4.5.1 PANGIO BASHAI Easa & Shaji

Introduction

Loaches of the genus *Pangio* (Family: Cobitidae) are considered to be good aquarium fishes due to their small size and colour patterns. Menon (1984) treated these under the genus *Acanthophthalmus*. He described the distribution of *Cobitoidea* and discussed their evolutionary changes. The range of distribution of the genus *Pangio* is from Indonesia through Vietnam to India (Talwarand Jhingran, 1991). It is distributed in Bangladesh, Burma **and** in North East Bengal and Manipur in India (Jayaram, 1981a). Recently, Kottelat and Lim (1993) reviewed the eel Ioaches from Malay Peninsula.

In India, the genus is represented by three species viz. *Pangio pangia* (Ham.), *P. longipinnis* Menon and *P. goaensis* Tilak (Menon, 1992). A new species was obtained from Chalikkal river, a tributary of Chaliyar in Nilambur. The specimen was collected in February 1994.

Diagnostic Characters

This is a small Cobitid fish with dorsal fin inserted in the posterior half of the body and its position is in between pelvic and anal fins. Paired fins are short. Lateral line is entirely absent (Fig.11).

Holotype

Kerala Forest Research institute, Peechi. Thrissur Reg. No. FF/KFRI/56.33.5 mm standard length. Locality: Chalikkal river. Nilambur, Kerala State, South India.

Paratypes

Nine specimens, 30-37.5 standard length. Same locality. All are in well preserved condition in the Kerala Forest Research Institute, Peechi, Thrissur. Reg. No. FF/KFRI/57.

Etymology

Named after Dr. S. Chand Basha, former Director, Kerala Forest Research Institute, who had been a constant source of encouragement throughout the study.

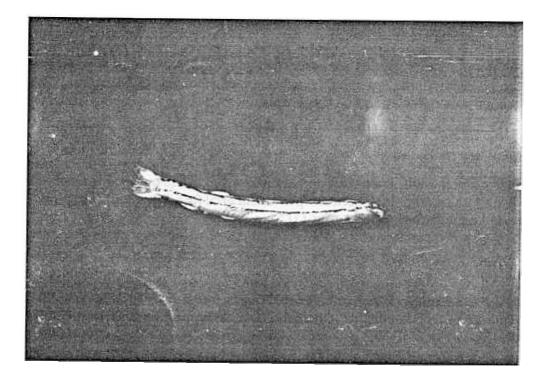


Fig. 11 Pangio bashai • the new species described from

Description

D=2/6: P=1/6. V=1/4: A=2/5: C=18-20 - lateral line is entirely absent. The measurements are made in percentages.

Body: Body is elongated and slightly compressed. Its depth is 11.735 (11.02-12.45) in standard length.

Head: Head is small, its length is 16.665 (16.17-17.16) in SL. Snout is pointed and its length is 36.6(36.36-36.86) in head length. Eyes are small and its diameter 14.45(14.01-14.08) and inter orbital width is 18.18 (17.90-18.46) in SL. Nostrils are close to each other and situated immediately before the eye. There is a bifid sub-orbital spine present below the eye. Barbels three small pairs, rostral, maxillary, and maxillo- mandibular. Their length is less than or equal to eye diameter. Lips are fleshy and the mental lobes are devoid of flap like structures.

Scales: Scales small, imbricate, with small, slightly eccentric focal area, prominent on the caudal region, but absent on head.

Fins: Dorsal fin is inserted in between ventral and anal fins. It is close to ventral fin than anal fin. The length of Dorsal fin is 7.78 (7.70-7.851, ventral fin 6.66 (6.62-7.14) anal fin 2.85 (2.71-2.88) in standard length. Base of the dorsal fin is 7.35(7.31-7.41), base of anal fin 3.67(3.52-1.06) and base of ventral fin is 2.85 (2.6-3.12) % in standard length. Re-dorsal distance is 70.35 (69.176-71.875). pre-ventral distance 60.85 (60.29-61.42) and pre-anal distance is 78.99 (78.57-79.41) in standard length. Caudal fin is cut square. The least width of the caudal peduncle is 50.54 (50.46-50.49) in its length. A carina is present between caudal fin and anal fin.

Colouration

The ground colour is yellowish white with three dark bands running from the tip of the snout to the base of the caudal fin. One band is on mid dorsal line and the other two on the sides of the body. The upper lateral band ends in a blotch at the base of the upper angle of caudal fin. The median band is wider and darker than the others. The fins are yellowish without any markings.

Distribution

It is distributed in the Chalikkal River, a tributary of Chaliyar.

Key for identification

Body elongate, anguilliform, head small, mouth with three barbels. Mental lobes well developed with or without posterior flap like portion. Dorsal fin inserted between anal and ventral fins. Lateral line absent - *Pangio*.

1.	Dorsal fin not situated far backwards.	
	Its origin in vertical from root of inner ventral ray.	- P. longipinnis
	Dorsal fin situated far backwards	- 2
2.	Mental lobes with flap like portion	- P. goaensis
	Depth of the body is 10.3 times in SL. Mental lobes without flap like portion	- 3
3.	Body without any bands and colouration	- P. pangia
	Body with longitudinal bands. Depth of the body is 11.7 times in SL	- P. bashai sp. nov.

Remarks

The species closely resembles *Pangio goaensis* Tilak from Goa. But it can be distinguished from *P. goaensis* by mental lobes without flaps, lobulous parts and body measurements. It can be differentiated from *P. pangia* (Ham.)by its colour pattern and from *P. longipinnis* Menon by position of the dorsal fin. The beautiful black bands on yellowish background and the small size make it suitable for rearing in aquaria.

4.5.2 HOMALOPTERA MENONI Shaji & Easa

Introduction

The genus *Homdopteravan* Hasselt is represented by four species in the Indian subcontinent, *Homaloptera bilineata*Blyth. *H. modesta* (Vinciguerra), and *Homaloptera* rupicola (Prashad and Mukerji) are distributed in Burma. The genus is represented in India by a single species *Homaloptera montana* Herre is distributed in Silent Valley and New Amarambalam area of Western Ghats. (Menon. 1987). Recently, Indra and Remadevi (1981) added a new species *H. pillaii*, but Menon (1987)considered it as a synonym of *H. montana* Later, Pethyagoda &Kottelat (1994)treated *H. pillaii* as a distinct species.

Diagnostic characters

Body is subcylindrical and covered with scales except the head and ventral surface. Head is pointed with four rostral barbels and two maxillary barbels. The gill opening is extended to the ventral surface for a short distance. The lips are thick, continuous at an angle of mouth and are non papillated. The rostral groove is absent. It can be distinguished from other genera of homalopteridae like *Bhavania* by the extent of gill opening, *Balitora* by the nature of lips and from *Travancoria* by the lesser number of rostral barbels and absence of rostral groove.

Description

D=2/8; P=5/9; V=2/6; k=2/5: C=19: L=59-62; Ltr=7.5/6.5-7

Body: Body is subcylindrical and covered with scales except the ventral parts. Its depth is 13.935 (13.414-14.457) percent in standard length (Fig.12).

Head: Head is pointed and its length is 20.605 (20.48-20.73)percent in SL. Eyes are moderately large, dorso-laterally placed and its diameter is 30.33 percent in head length and not visible from the ventral side. The length of snout is 8.948 (8.536-9.63) percent in SL, and the inter-orbital width is 34.166 percent in Head length. The two pairs of nostrils are closer to the eye than the tip of the snout and the anterior nostrils are with a flap. Mouth small. semicircular with fleshy lips. Three pairs of barbels are present of which two rostral and one maxillary. Allare equal in length and are equal to the eye diameter. The lips are non papillated (Fig.13).

Fins: Dorsal fin is situated just behind the origin of pelvic fins and its origin is closer to the tip of the snout than the base of the caudal fin. Its length is 19.394 (19.277-19.512)percent in SL. The pectoral hardly reaches the base of ventral and its length is 21.81 (21.68-21.95)percent in SL. The ventral reaches the anal fin and overlap the vent. Length of ventral fin is 19.277 and length of anal 17.57 (17.07-18.07)percent in SL. The vent is situated very close to origin of anal fin. Distance from vent to anal fin is 11.764 percent in the inter distance between origin of pelvic and anal fins. Pre-dorsal distance is 46.664 (46.341-46.987)and preventral distance is 44.24 (43.902-44.578) percent in SL.

Caudal peduncle is long and narrow. Its least width is 30 percent in its length. Caudal fin is slightly emarginate.

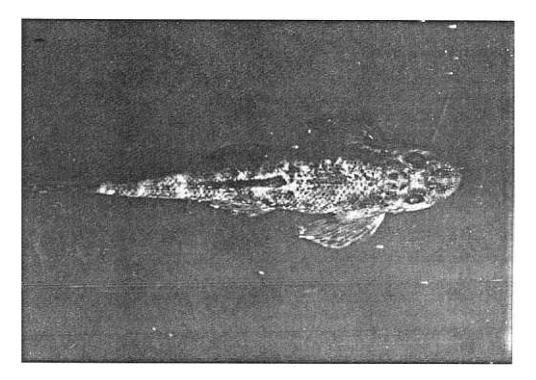


Fig. 12 Homaloptera menoni - the new species described from Muthikkulam

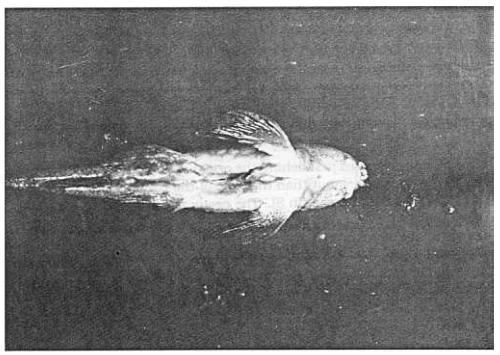


Fig. 13 H. menoni • Ventral

Holotype

FF/KFRI/85. 41 mm standard length from Indekkuthodu in Siruvani, a tributary of Bhavani, Muthikkulam forest, Palghat district. Kerala collected by C.P.Shaji and P.S. Easa on 04-04-1995.

Paratype

One specimen FF/KFRI/86,42 mm standard length collected from the same locality on the same day by the authors. All are in wellpreserved conditions in Kerala Forest Research Institute, Peechi, Trichur.

Etymology

Named after Dr. A.G.K. Menon. Emeritus Scientist, Zoological Survey of India, who has given outstanding contribution to the taxonomy of *Homalopteridae* and *Cobitidae*.

Colouration

Body is greenish yellow in ground colour with a few irregular blotches on the back of the body. The head and anterior parts of the body is mottled with black dots. Head and body is with many tubercles, which are absent on the ventral surface. The tubercles are also present on the anterior simple rays of pectoral fin and ventral fin. The dorsal, ventral and anal fins are with two rows of black dots.

Key for identification

1.	Origin of the dorsal opposite or in front of the pelvic fin.	- H. bilineata
	Origin of the dorsal behind the origin of pelvic fin	- 2
2.	A. Origin of the dorsal equidistant between tip of the snout and base of caudal.a) Lateral line scales 40-45	- Homaloptera rupicola
	Lateral line scales more than 45	- b

b) Lateral line scales 70-72	- H. montana
Lateral line scales 83-93	- H. pillaii
B. Origin of the dorsal nearer to the tip of the snout than the base of the caudal.	
a) Lateral line scales 47. Least width of the caudal peduncle 42.86-50.00 percent in its length	- H. modesta
b) Lateral line scales 59-62. Least width of the caudal peduncle is 30.00 percent in its length	- H. menoni

4.6 DIET OF FISHES

The dietary analyses of fishes indicate the trophic segregation pattern among the members of the fish community in the area (Table 14, Figs.14-32). It shows that the most frequently utilized food bases in the aquatic habitat were terrestrial insects, small and filamentous algae and aquatic insects. Based on the diet, five trophic classes algivores. terrestrial insectivores, detritivores, aquatic insectivores/benthic insectivores and omnivores (Table 15) were identified among the fishes studied.

Three fishes (*Puntius filamentosus*, *Puntius ticto*, *Garra mullya*) were algivores and small and/or filamentous algae formed about 75% of their primary diet.

Barilius gatensis, Barilius bakeri. Danio aequeipinnatus and *Rasbora daniconius* were terrestrial insectivores which fed predominantly on terrestrial insects (about 83%) along with little algae and insect larvae.

Among the detritivores, Crossocheilus latius and Amblypharyngodon melettina fed almost completely on detritus. But others (Puntius amphibius and Chanda ranga), had insects also in their food items. Majority of the fishes studied were benthic insectivores and include consisting Channa gachua, Mystus cavasius, Tor khudree, Noemacheilus guentheri, Puntius melanampyx and Salmostoma acinaces. They consumed mainly adult aquatic insects and/or benthic macroinvertebrates.

Puntius arulius was the only omnivore among the fishes examined. The diet included terrestrial matter, littoral vegetation and detritus.

Food	Fish species*																		
cate- gories	ÂM	BB	BG	CG	CL	CR	DA	GM	MC	NG	PA	PC	PF	PL	РМ	РТ	RD	SA	ТК
LITV	0.00	0.00	0.43	0.00	0.00	0.00	2 .50	3.00	1.11	0.00	0.00	0.00	1.00	8.86	0.48	0.00	0.00	0.00	1.67
TERP	0.00	3.82	1.74	0.00	0.00	0.00	0.50	2.00	0.00	0.00	0.00	1.25	1.75	30.00	11.19	0.00	0.00	0.00	0.00
SLAG	0.00	2.35	0.00	0.00	0.00	0.00	1.50	76.50	0.00	0.00	0.00	0.00	0.00	0.00	7.38	0.00	7.65	0.00	1.67
FALG	0.00	20.00	0.22	0.00	0.00	0.00	10.00	7.00	0.00	0.00	0.00	0.00	79.50	0.00	11.19	77 .50	3.53	4.17	3.33
WMIT	0.00	0.00	0.00	6.67	0.00	2.00	0.00	0.00	0.00	0.00	0.00	0.00	0.00	0.00	0.00	0.00	0.00	0.00	0.00
CHIR	0.00	0.86	0.00	6.67	0.00	0.00	0.00	0.00	1.11	3.33	1.50	22.50	0.00	0.00	10.00	0.00	0.00	7.08	11.67
EPHE	0.00	0.00	0.00	0.00	0.00	0.00	0.00	0.00	1.67	4.44	1.00	0.00	0.00	0.00	0.00	0.00	0.00	0.00	0.00
TRIC	0.00	1.18	0.00	0.00	0.00	0.00	0.00	0.00	8.33	0.00	0.50	1.25	0.00	0.00	0.48	0.00	0.00	1.75	0.00
ITEO	0.00	66.18	88.91	6.67	0.00	28 .00	85.50	0.00	6.67	0.00	0.00	6.25	17.75	47.95	1.19	0.00	74.71	0.00	1.67
AAQI	0.00	5.59	8.70	56.67	0.00	0.00	0.00	0.00	68.33	0.00	1.00	6.25	0.00	0.45	0.00	0.00	5.88	0.00	46.67
BEMI	0.00	0.00	0.00	23.33	0.50	0.00	0.00	0.00	0.00	66.67	29.25	51.25	0.00	0.00	58.10	0.00	5.88	64.17	33.33
OTDI	0.00	0.00	0.00	0.00	0.00	0.00	0.00	0.00	12.78	12.22	3.00	11.25	0.00	0.00	0.00	0.00	0.00	18.33	0.00
DETR	100.00	0.00	0.00	0.00	99.50	70.00	0.00	11.50	0.00	13.33	63.75	0.00	0.00	12.73	0.00	22 .50	2.25	5.00	0.00

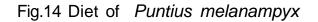
Table 14. Percentage volume of food categories of fishes

*See the Table 15 for abbreviations.

ъ 4

Table 15. Trophic classification of fishes

Species		Trophic class
Puntius melanampyx	(PM)	Benthic Insectivore
Puntius filamentosus	(PF)	Algivore
Puntius arulius	(PL)	Omnivore
Puntius amphibius	(PA)	Detritivore
Puntius ticto	(PT)	Algivore
Puntius curmuca	(PC)	Benthic Insectivore
Barilius gatensis	(BG)	Terrestrial Insectivore
Barilius bakeri	(BB)	Terrestrial Insectivore
Danio aequipinnatus	(DA)	Terrestrial Insectivore
Crossocheilus latius	(CL)	Detritivore
Arnblypharyngodon melettina	(AM1	Detritivore
Garra mullya	(GM)	Algivore
Channa gachua	(CG)	Benthic Insectivore
Mystus cavasius	(MC)	Benthic Insectivore
Salmostoma acinaces	(SA)	Benthic Insectivore
Tor khudree	(TK)	Benthic Insectivore
Chanda ranga	(CR)	Detritivore
Noemacheilus guentheri	(NG)	Benthic Insectivore
Rasbora daniconius	(RD)	Terrestrial Insectivore



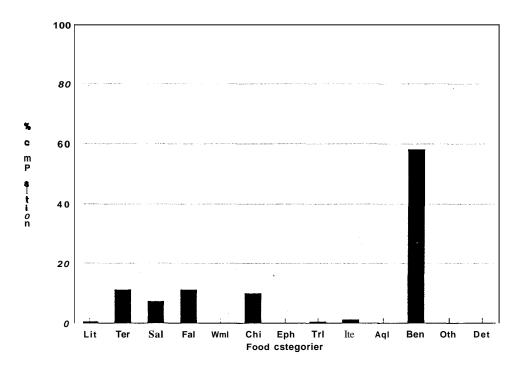
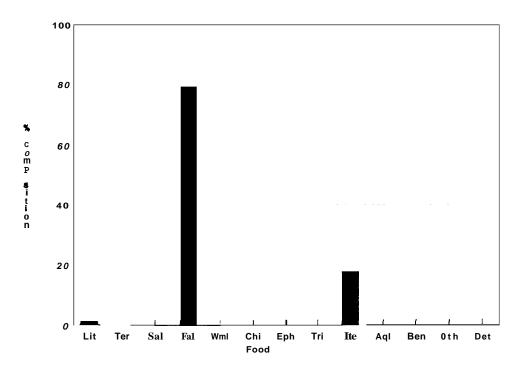


Fig.15 Diet of Puntius filamentosus



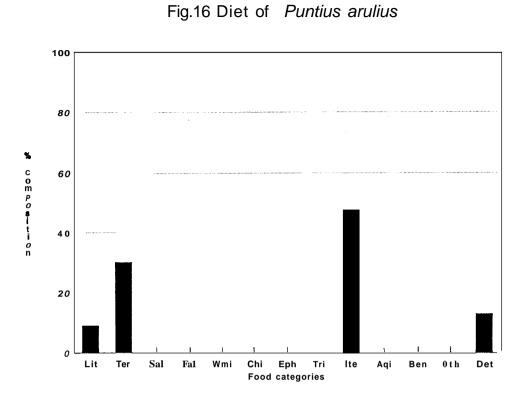
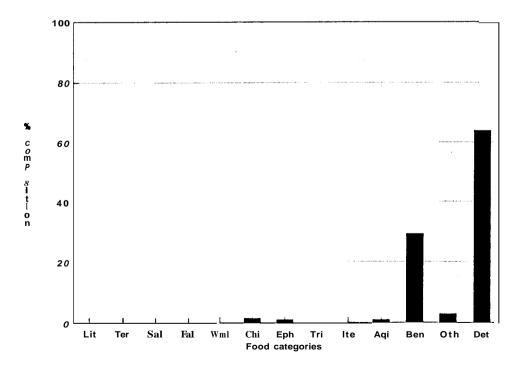


Fig.17 Diet of Puntius amphibius





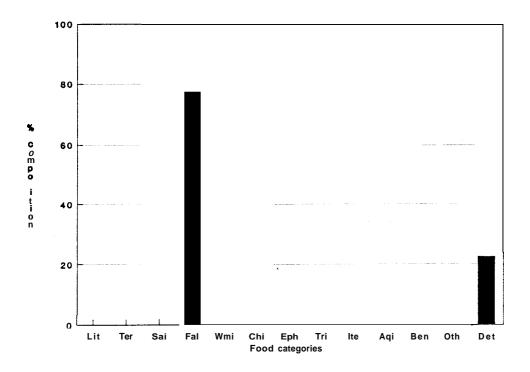
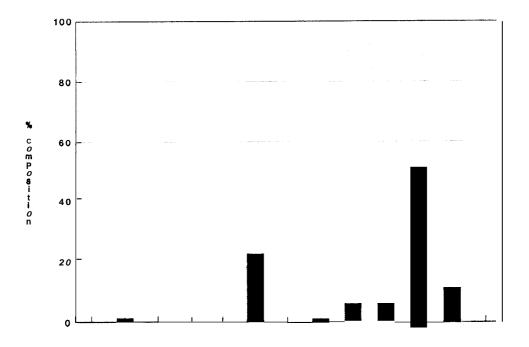


Fig.19 Diet of Puntius crumuca



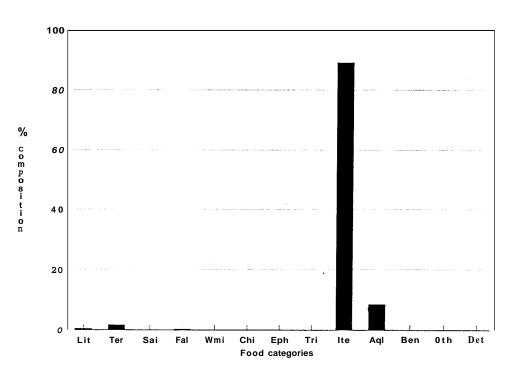


Fig.21 Diet of Barilius bakeri

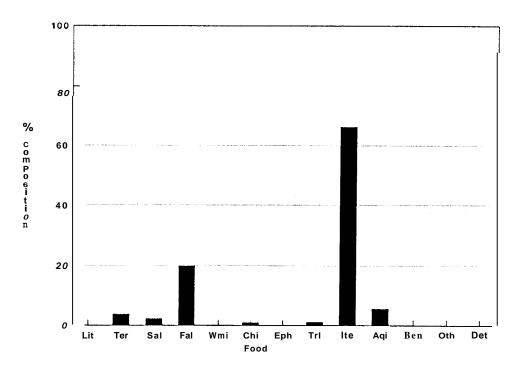


Fig.20 Diet of Barilius gatensis



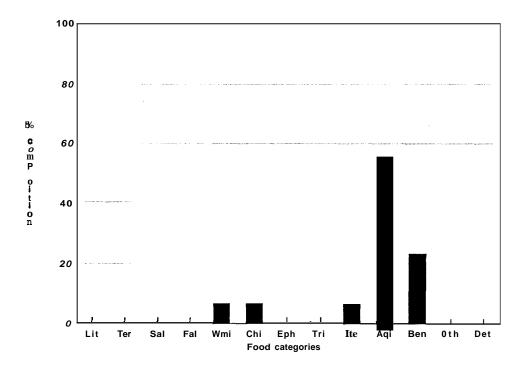
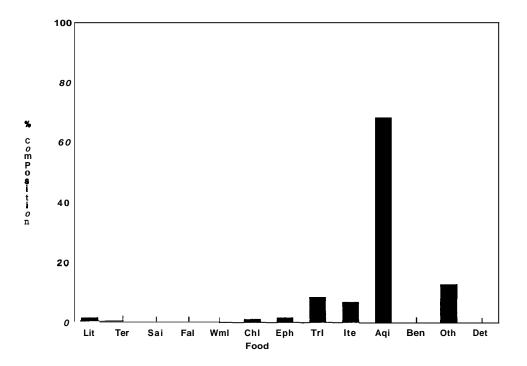
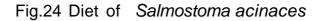


Fig.23 Diet of Mystus cavasius





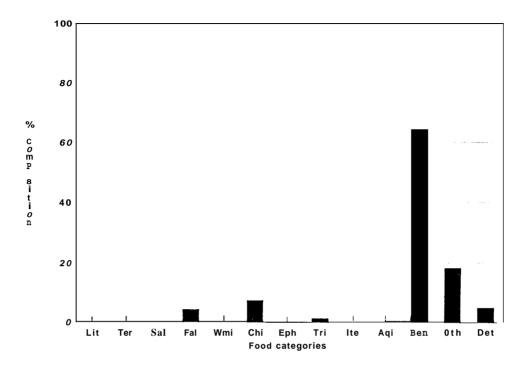
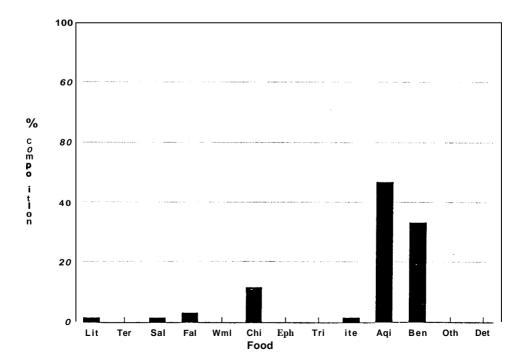
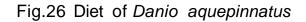


Fig.25 Diet of Tor khudree





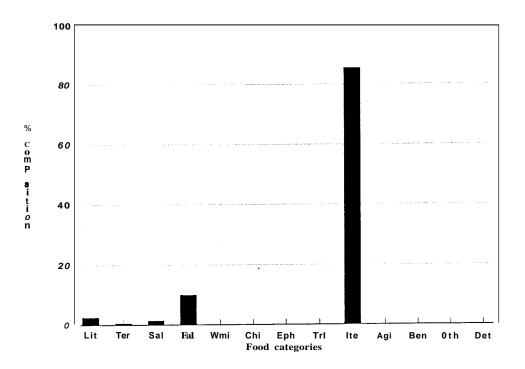
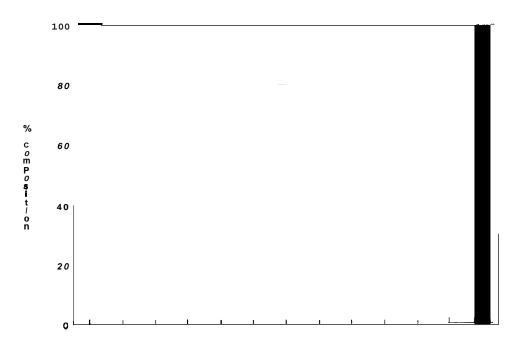


Fig.27 Diet of Crossochielus latius



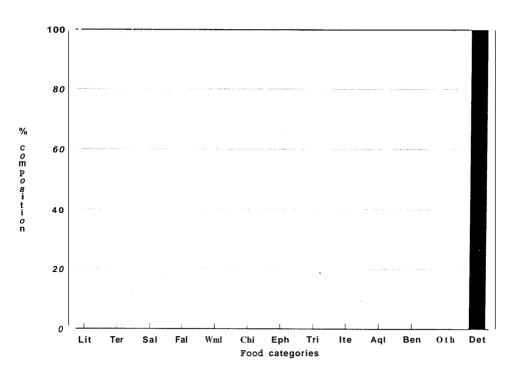
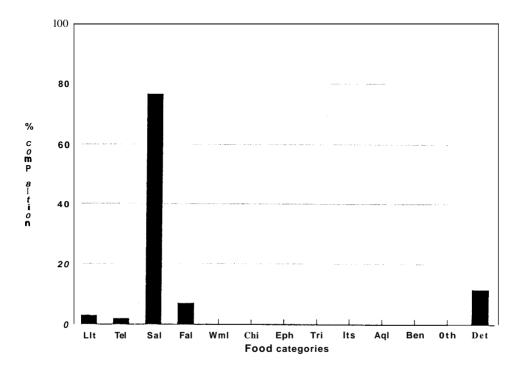
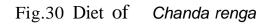


Fig.29 Diet of Garra mullya





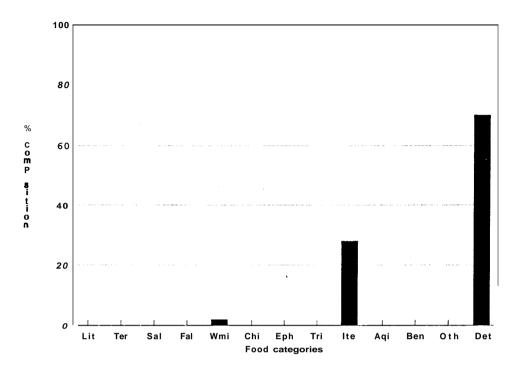


Fig.31 Diet of Noemacheilus guentheri

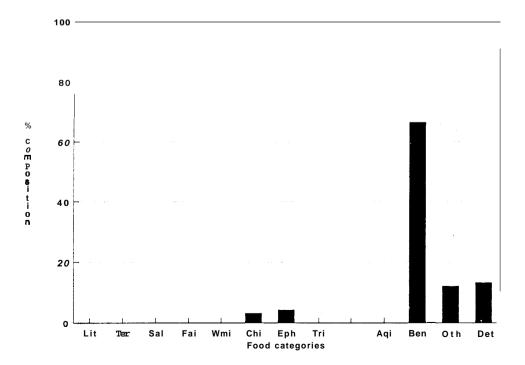
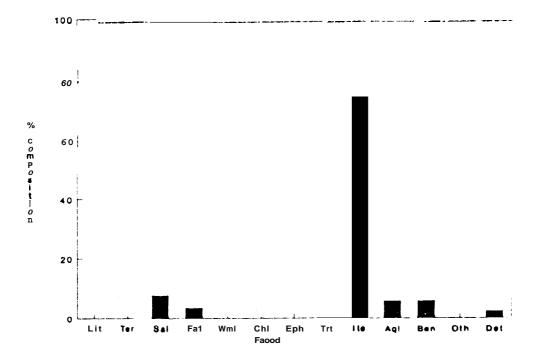


Fig.32 Diet of Rasbora daniconius



The present study on the diet of fishes of the area indicate that majority of the species belonged the trophic class benthic insectivore (37%). The terrestrial insectivores (21%) and detritivores (21%) were equal in number. The algivores were a minor group (16%) and omnivore was represented by only one species.

The trophic characteristics of fishes of the area is comparable with other forest stream fishes studied elsewhere, where the insects food base was the mainstay of fish communities (De Silva et al., 1980: Moyle and Senanayake. 1984; Wikramanayake and Moyle, 1989; Arun, 1992).

4.7 FISHERY ACTIVITIES OF TRIBALS

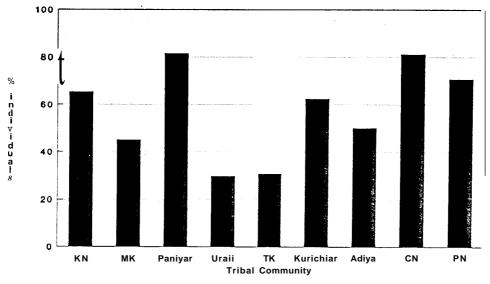
The tribals of Nilgiri Biosphere Reserve include "Kurumar", "Naikan", "Paniyar" and "Kurichiyar". Paniyar and Cholanaikkans were the tribals mostly engaged in fishing (80%). Seventy percent of the Pathinaikkas and about 65% of the Kattunaikkans and Kurichiyar were engaged in fishing. Urali and Thenkurumar engaged in fishing were very few (Fig. 33). Analyses of the data for genderwise involvement in fishing show that all the men among Paniyar, majority among the Cholanaikkans, Kattunaikkans, Pathinaikkans. Kurichiyar and Mullakurumar engaged in fishing (Fig. 34). More number of tribal women were involved in fishing among the Cholanaikkans, Pathinaikkans, Pathinaikkans and Paniyar. Interestingly, the number of Urali women engaged in fishing outnumbered the men.

More than 70% of the tribals in Karulai, Nulpuzha and Mananthavady engaged in fishing. This was about 50% in Pulpally and less than 40% in Thirunelli (Fig. 35).Genderwise analyses in different areas followed the same pattern (Fig. 36).

About 38 species of both fin and shell fishes were collected by the tribals in different areas (Table 16). The type of fishes collected by the tribals obviously varied from region to region. However, *Mastacembelus armatus* (Aral) dominated in all the areas. Eight species formed more than 50% of the fishes exploited in Pulpally (Fig. 37). In Nulpuzha, three species were commonest among the exploited (Fig. 38). Four species contributed to the fishes exploited by the tribals in Thirunelli, Karulai and Manthavady area (Fig. 39-4i).

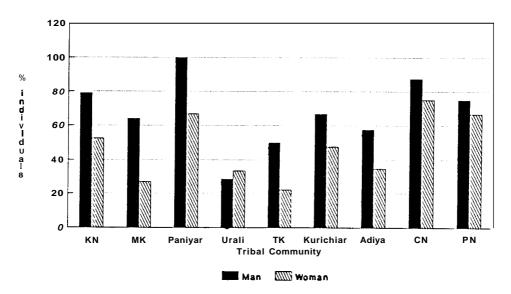
The percentage frequency distribution of fishes collected by different tribes are given in the Figures 42-47. The type of fishes collected by different tribes

Fig.33 Percentage distribution of individuals engaged in fishing in different tribal communities in NBR



KN-Kattunaikkar MK-Mulla Kurumar TK-Then Kurumar CN-Chola Naikkar PN-Pathi Naikkar

Fig34 Percentage genderwise distribution of individuals engaged in fishing among different tribal communities



KN-Kattu Naikkan MK-Mulla Kururnar TK-Then Kururnar CN-Chola Naikkan PN-Pathi Naikkan

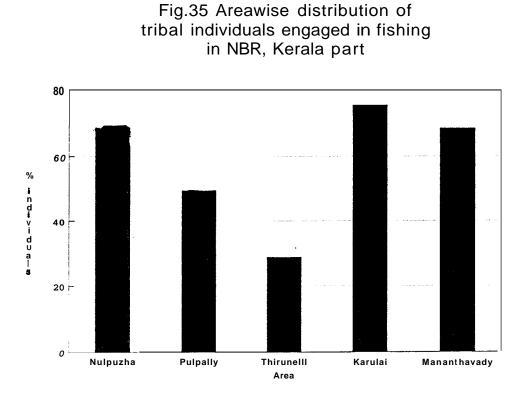
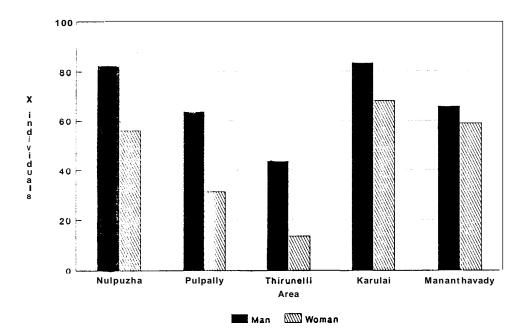


Fig.36 Area wise distribution of Tribals engaged in fishing in NBR



Sl. No.	Common name	Scientific name
1.	Aral	Mastacembalus armatus armatus
2.	Mushi	Clarias dussumieri
3.	Mullan	Mystus sp.
4.	Vala	Wallago attu
5.	Kadanna	Puntius carnaticus
6.	Etta	Mystus punctatus
7.	Cheran	Channa gachua
8.	Varal	Channa striatus
9.	Koima	Noemacheilus sp. and
10		Lepidocephalus thermalis
10.	Pottuvala	Ompok bimaculatus
11.	Cherumeen	Channa sp.
12.	Mammalu	Osteochilus sp.
13.	Paral	Barilius sp.
14.	Kallemkari	Garra sp.
15.	Vannal	Puntius sp.
16.	Rogu	Labeo sp.
17.	Kallemutti	Garra mullya
18.	_Kaduka	Puntius sp.
19.	Kallotty	Garra gotyla stenorhynchus
20.	Konju	Shrimp
21.	Njandu	Crab
22	Kuva meen	Puntius sp.
23.	Karuva	Puntius sp.
24.	Velumeen	Puntius sp.
25.	Machan	Osteochilus sp.
26.	Kodali	Garra sp.
27	Chethal	Puntius sp.
28	Velimeen	Cyprinus carpio communis
29	Silopi	Tilapia mossambica
30.	Kadukka	Puntius sp.
31	Thodan	Channa orientalis
32.	Kotti	Mystus sp.
33.	Kaverikanni	Crossocheilus latius latius
34.	Chembolli	Labeo rohita
35.	Kari	Heteropneustes fossilis
36.	Kalveli	Bhavania and Homaloptera
37.	Mananjeel	Anguilla bengalensis
38.	Aranjeen	Ambassis sp.
39.	Kakka	Gastropodes and Bivalves (Mollusca)

Table 16. The fin and shell fishes exploited by the tribals in NBR ofKerala zone

were related to the abundance and the season of fishing. Only five species viz. Aral (*M.armatus*). Paral (*Barilius* sp.), Kallemutti (*Garra mullya*). Kuvameen (*Puntiussp.*) and Karuva (*Puntiussp.*) contributed to the fishery activities of Thenkurumar.

The results of the survey indicate that the tribal community in different parts of the study area depend heavily on the fishery. It is also evident that the fishes caught were mostly used for own consumption. Obviously the tribal women take an active role in the fishery activities.

4.7.1 Methods of fishing - An evaluation

Much has been said since the middle of the last century describing the destructive method of fishing in the fresh waters of India (John, 1936). Majority of the streams in Nilgiri Biosphere Reserve are perennial, though some are small. The fish resource is said to be depleted mostly due to the use of various destructive methods practised by both the tribals and others.

Traditionally the tribals in NBR used to live very near to the streams, especially in summer seasons and depended on the stream fishes for their livelihood. Different fishing methods are employed by the tribals depending on the season. The fishing methods employed include both destructive and non-destructive types.

4.7.1.1 Non destructive methods of fishing

- 1. Rod and line: Rod and line method is usually employed in larger streams and stagnant water holes. The species collected by the rod and line include, *Puntius carnaticus*, Mystus *punctatus*, Mystus *cavasius*, *Puntius micropogan* and *Ompok himaculatus*. Earthworm, grasshopper, small frogs. the larvae of *Oryctes rhinoceros* from cowdung, and fruits and seeds of plants are used as baits.
- 2. Koortha: This is a trap made of bamboo (Fig. 48). This device used to collect the fishes from running waters during the flood season when water enters paddy fields. The fishes migrating to paddy fields remain in the fields till September. During this time, people make a channel to drain the water and these "Koortha" are placed in this channel. The fishes coming along with the water are trapped in the Koortha.

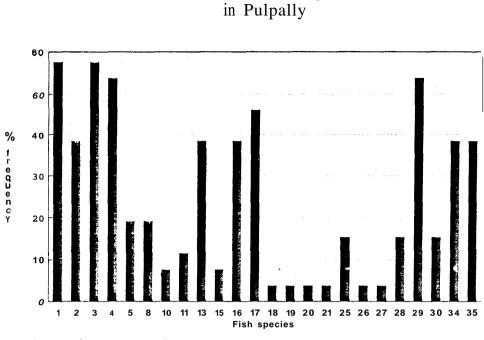
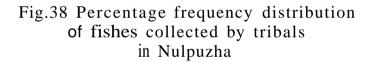
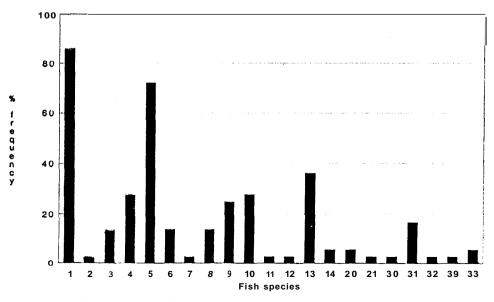


Fig.37 Percentage frequency distribution of fishes collected by tribals

Fish species number corresponds to the species in Table 17





species number corresponds to the species in Table 17

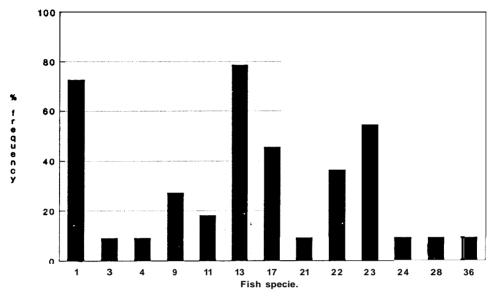
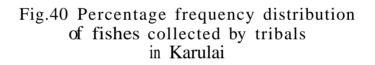
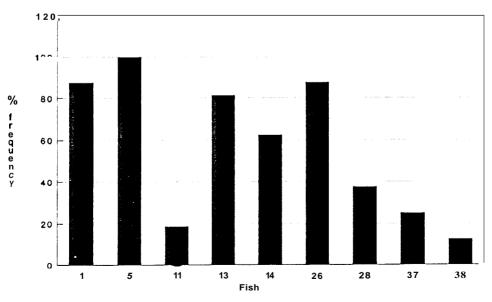


Fig.39 Percentage frequency distribution of fishes collected by tribals in Tirunelli

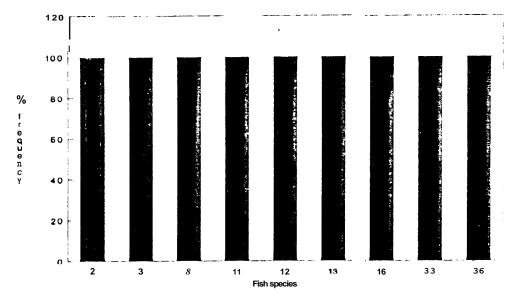
The fish species number corresponds to the name in Table 17





The fish species number corresponds to the name in Table 17

Fig.41 Percentage frequency distribution of fishes collected by tribals in Mananthavady



The flsh species number corresponds lo the name In Table 17

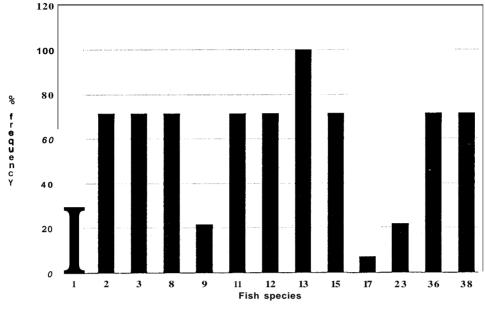
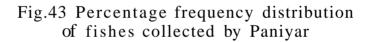
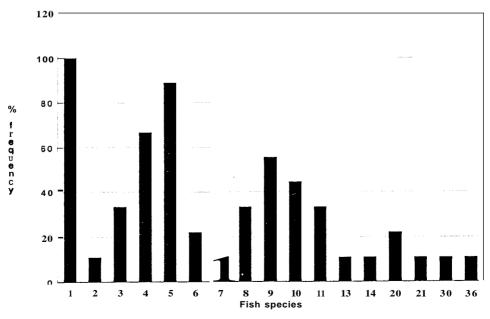


Fig.42 Percentage frequency distribution of fishes collected by Kurichiar

Fish species number corresponds to the species in Table 17





species number corresponds to the species in Table 17

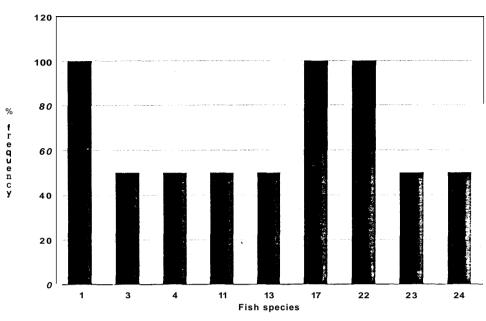
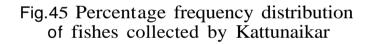
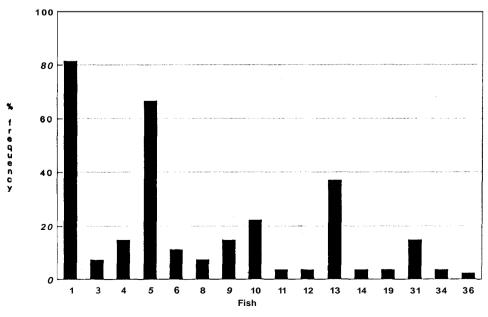


Fig.44 Percentage frequency distribution of fishes collected by Urali

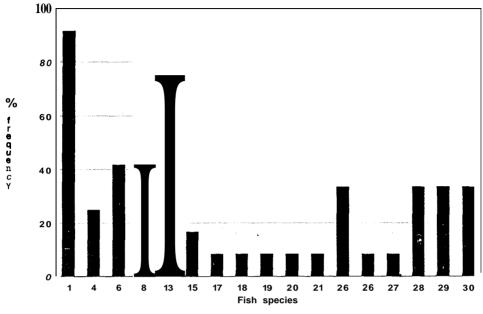
Fish species number corresponds to the species in Table 17



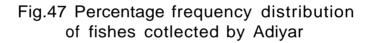


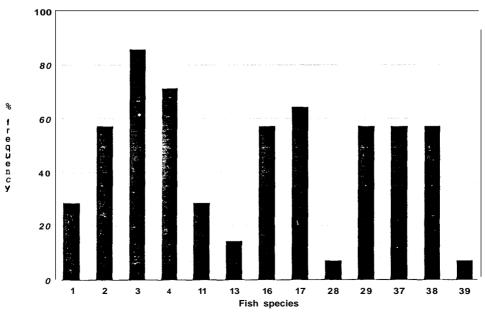
Fish species number corresponds to the species in Table 17

Fig.46 Percentage frequency distribution of fishes collected by Mulla Kurumar



Fish species number corresponds to the species in Table 17





Fish species number corresponds to the species in Table 17

- 3. **Koodu:** Koodu is made of bamboo and reeds [Fig. 49). This is applied mainly in the monsoon. During this season, the fishes have a tendency to migrate upland in search of breeding grounds. The 'Koodu'is applied in the channel through which the fishes could possibly migrate. All other channels will be bunded or closed with mud, bamboo and leaf or twigs. This method is common in Travancore also where mass migration of fishes occur in the monsoon season and is called "Oothayilakkam"in Malayalam. In summer, the tribes use this Koodu to collect the fishes. They make bunds across the rivers and make a single channel to drain the water. The koodu is placed in the channel and the fishes are frightened to trap them. Sometimes, they apply poisons like copper sulphate for a massive movement.
- 4. **Bow and arrow:** This is mainly used by the Kurichiyar and Kurumas. The bow is made of bamboo and the arrow of iron. They use this to hunt the big sized fishes Like freshwater shark and the snakeheads (Fig. 50).

4.7.1.2 Destructive methods

- 1. **Thotta-Fish dynamite:** This method is mostly employed by the non- tribals and applied in stagnant rocky pools in rivers and streams. After applying this, 2-3 persons will dive to collect the fishes. Medium sized to big sized fishes will be collected and juveniles are normally discarded. Sometimes **thotta** is specifically used in selected spots where species like *Channa marulius* and *Wallago attu* are abundant. This method is highly detrimental to juveniles of fishes and other aquatic fauna.
- Karrakai, *Randia brandisii* (Fig. 51): The fruits of Randia brandisii are collected from the forest and crushed. Nearly 5-6 kg is normally used. Usually medium sized fishes are collected by this method. The method is commonly employed in summer season when the water level is low.
- 3. Thodan Valli, *Acacia torta* (Fig. 52): This climber is crushed in water till a surf develops. About 5-6 kg is used for poisoning. The extract is applied in the water with the help of 5-10 persons. After half an hour, fishes lose their balance and are collected using common traps like the Koortha.



Fig. 50 Bow and arrow - a traditional gear used by the tribals



Fig. 51 Randia brandisii - the plant used for poisoning the fishes




Fig. 48 Koortha - a traditional trap used by the tribals




Fig. 49 Koodu - a traditional trap used by the tribals

0

- 4. Mula or Illy (Bamboo): The tender shoots of bamboo are collected, crushed and mixed with water. Nearly 50-70 tender shoots are used for a single operation and is normally employed during the months of January- March. Sometimes, copper sulphate is also added to this for quick action and prolong the sedation time of fishes.
- 5. Njaval, Zyzigium caryophyllaeum (Fig. 53): The bark of the tree, Z. caryophyllaeum is collected from the forests, squeezed and mixed in the stream. After half an hour, the fishes become unconscious and are collected using traditional traps like Koortha. Nearly 5 kg of bark is required for a single operation.
- 6. **Thirukalli**, *Euphorbia* **sp.** (Fig. 54): The plant is collected and put on the surface of stagnant water. The sap oozed out from the plant is detrimental to fishes. About 5-10 kg of plants are used for a single operation.
- **7. Tobacco**, *Nicotiana* The tobacco is cut into pieces and applied. Six kilogram would be required for a single operation. The method is employed by Kurumar during summer season.
- **8.** Ash-Kalkothi-Njaval: The bark of Njaval and leaves of Kalkothi is mixed with ash and applied into the water. The sedated fishes are collected using traditional traps and gears.
- 9. **Sopum-kay** (*Sapindus* **sp.**): The fruits are crushed to powder form in fresh condition and mixed water. Nearly 4-5 kg is enough for a single operation. This method is normally employed in summer.
- 10. **Cheenikkay:**The bark of this staggler is collected and crushed and thrown into water. This is applied in February-March season. Nearly 2 bundles (10 kg) are used for a single operation.
- 11. Nanjukuru Green Chilly Copper Sulphate: Nanju kuru and green chilly is crushed along with copper sulphate (Thurissu) and the mixture is thrown into the stream. After half an hour, the fishes die or become unconscious and are collected using common traps or hand




Fig. 52 Acacia torta - the plant used for poisoning the fishes



Fig. 53 Zyzigium caryophyllaeum - the plant used for poisoning the fishes



Fig. 54 Euphorbiasp. - the plant used for poisoning the fishes




Fig. 55 Hydnocarpus pentandra - the plant used for poisoning the fishes

- 12. Green chilly (Cheera paranki): The green chilly is collected from the market and nearly 1-2 kg is needed for the operation. The chilly is crushed along with the Nanjumkay and applied in the water. This is a highly detrimental method and the whole area is destroyed. Copper sulphate may also be added to reduce the time to sedate.
- **13.** Marrotti, *Hydnocarpus pentandra* The leaf and the fruit of the plant is crushed and mixed together and is applied in the stream. Fruit alone is sufficient for the operation (Fig. 55) Nearly 5-10 kg of fruit is used for an operation. This technique is usually practised during summer season.

REFERENCES

- American Public Health Association (APHA) 1985. Standard methods for the examination of water and wastewater. Classeri. L.S., A.E. Grunburg and R.R. Trussel (eds). Washington. D.C. U.S.A.
- Arun, L.K. 1992. *Niche segregation in fish communities of a South Indian river*. Ph.D. Thesis. University of Kerala, Trivandrum.
- Basha, S.C. 1987. Studies on the Ecology of Evergreen Forests of Kerala with special reference to Silent Valley and Attappady (South India). Ph.D. Thesis. University of Kerala. Trivandrum.
- Chacko, P.I. 1948. Development of Fisheries in the Periyar Lake. J. Bombay. nat. Hist. Soc. 48: 191-192.
- Datta Munshi, J.S. and Srivastava, M.P. 1988. Natural history of fish and systematics of fresh waterfishes of India Narendra publishing House, Delhi.
- Day, F. 1865. The fishes of Malabar. Bernard Quaritch, London.
- Day, F. 1878. The Fishes of India.being a natural history of fishes known to inhabit the seas and fresh waters of India, Burma and Ceylon. Today and Tomorrow's Book Agency, New Delhi. Day, F. 1889. The Fauna of BritishIndia including Ceylon and Burma Fishes., Taylor and Francis, London.
- De Silva, S.S; Kumaranatunga, P.R.T. and De Silva, C.D. 1980. Food, feeding ecology and morphological features associated with feeding of four co-occurring Cyprinids (Pisces: Cyprinidae). *Neth. J. Zool.*. 30: 54-73.
- Easa, P.S. and Shaji, C.P. (In Press) *Pangio bashai* A remarkable new loach from the Southern Western Ghats, India. *Trop. Fish Hobbyist.*
- Hamilton-Buchanan, F. 1822. An account of thefishes found in the river Ganges and its branches. Edinburgh Hurst, Robinson &Co., London.

- Hora, S.L. 1942. A list of fishes of Mysore State and of the neighboring hill ranges of the Nilgiris, Wayanad and Coorg. *Rec. Ind Mus.*, 44: 193-200.
- Hora, S.L. and Law, N.C. 1941. The fresh water fish of Travancore. *Rec. Ind Mus.*. 43: 233-256.
- Hora, S.L. and Nair. K.K. 1941. New records of fresh water fishes from Travancore. *Rec. Ind Mus.*, 43: 387-393.
- Hynes, H.B.N. 1950. The food of freshwater sticklebacks (*Gasterosteus aculeatus* and *Pygosteus pungitius*, with a review of methods used in studies of food of fishes. J. Anim. Ecol.. 19: 36-38.
- Inasu, N.D. 1993. Sexual dimorphism of Fresh water puffer fish, *Tetraodon* (*Monotretus*) trvancoricus (Hora & Nair) collected from Trichur district, Central Kerla. J. Bombay nat. Hist. Soc., 90: 523-524.
- Indra, T.J. and Remadevi, K. 1981. A new species of the genus *Homalooptera* from Silent Valley, Kerala, South India, *Bull. Zool. Surv. India*, 4: 67-71.
- Jayaram, K.C. 1981a. The Fresh water fishes of India, Pakistan, Bangladesh, Burma and Srilanka- A Handbook. Zoological survey of India, Calcutta.
- Jayaram, K.C. 1981b. Cauvary river system and the patterns of its fish distribution, *Bull. Zool. Suru.* India 4: 289-294.
- Jayaram, K.C. 1991. Systematic status of Danio malabaricus (Pisces: Cyprinidae). Ichthyol. Explor. Fresh waters., 2: 109-112.
- Jayaram, K.C. Venkatesh Warlu, T. and Reghunathan, M.B. 1982. A Survey of Cauvary river system with major account of fish fauna. Occasional paper, Zoological survey of India, 36: 1-115. Jerdon. T.C. 1848. On the freshwater fishes of Southern India. *Madras Journ. Lit. & Sci*, 15: 302-346.
- John, C.C. 1936.Freshwater fish and fisheries of Travancore. J. Bombay nat. Hist. Soc., 38: 702-733.
- Kottelat. M. and Pethiyagoda, R. 1989. *Schismatogobius deraniyagalai*, a new goby from Sri Lanka: description and field observations. (Osteicthyes, Gobiidae). *Spixiana* 12: 315-320.

- Kottelat, M. and Lim, Kelvin, K.P. 1993. A Review of the Eel-loaches of the genus *Pangio (Teleostei: Cobitidae)* from the Malay Peninsula, with descriptions of six new species. *RafflesBulletin of Zoology*, 41:203-249.
- Menon, A.G.K. 1984. Zoogeography of Loaches of the superfamily Cobitoidea (Cobitidae and Homalopteridae). *Bull. Zool. Surv. India* 6: 65-73.
- Menon, A.G.K. 1987. The Fauna of India and the adjacent countries. Pisces vol.IV Teleostei - Cobitideapart I. Homalopteridae. Zoological Survey of India. Calcutta.
- Menon, A.G.K. 1992. The-fauna of India and the adjacent countries. Pisces. vol. IV Teleostei - cobitoidea. Part 2 cobitidae. Zoological survey of India, Madras.
- Menon, A.G.K. 1993. Rare and endangered fishes of Malabar. Abstracts of papers presented in the Seminar on the conservation of the endangered fauna of Malabar, September 11, 1993, Conservation of Nature Trust, Calicut.
- Menon, A.R.R. 1988. Report on comparative evaluation of different data types for information relevant to vegetation Ecology in Attappady region (Kerala. Forestry and Ecology Division of Indian Institute of Remote Sensing, Department of Space. Dehra Dun (U.P.).
- Mishra, K.S. 1976. The Fauna of India and adjacent countries. Pisces. (Second Edition). 3. Teleostomi: Cyprniformes, Siluri. Issued by ZSI. Controller of Publications, Government of India, Delhi.
- Moyle, P.B. and Senanayake, F.R. 1984. Resource partitioning among the fishes of rainforest streams in Sri Lanka. J. Zool. Lond, 202: 195-223.
- Mukerji, D.D. 1931. On a small collection of fish from the Bhavani river (S.India). J. Bombay nat. Hist. Soc., 35: 162-171.
- Pethiyagoda, R. and Kottelat. M. 1994. Three new species of fishes of the genera Osteochilichthys (Cyprinidae), Travancoria (Balitoridael and Horabagrus(Bagridae) from the Chalakudy river, Kerala. India. J. South Asian nat. Hist., 1: 97-116.

- Pillay, R.S.N. 1929. A list of fishes from Travancore. J. Bombay nat. Hist. Soc.. 33: 347-379.
- Raj. S.B. 1941a. On a new genus of *Schizothoracine* fishes from Travancore, South India. *Rec. Ind Mus.*, 43: 209-214.
- Raj. S.B. 1941b. Two new cyprinid fishes from Travancore, South India, with remarks on *Barbus (Puntius) micropogan*. Cuv. and Val. *Rec. Ind Mus.*, 43: 375-386.
- Rajan, S. 1955. Notes on a collection of fish from the headwaters of the Bhavani river, South India. J. Bombay nat. Hist. Soc. 53: 44-48.
- Remadevi, K. and Indra, T.J. 1986. Fishes of Silent Valley. Rec. Zool. Surv. India, 84: 243-257.
- Shaji. C.P. and Easa, P.S. 1995. Extension of range of *Danio (Brachydanio)* rerio Hamilton-Buchanan. J. Bombay nat. Hist. Soc., 92: 274.
- Shaji, C.P. and Easa, P.S. 1995. Homaloptera menoni a new Homalopterid fish (Pisces: Homalopteridae) from Kerala, India. J. Bombay nat. Hist. Soc.. 92: 395-397.
- Silas. E.G. 1950. On a collection fish from Travancore. J. Bombay nat. Hist. Soc.. 48: 792-797.
- Silas, E.G. 1951. On a collection of fishes from Anamalai and Nelliampathy hill ranges (Western Ghats) with notes on its Zoogeographical significances. J. Bombay nat. Hist. Soc., 49: 670-681.
- Silas, E.G. 1952. Fishes from the high ranges of Travancore. J. Bombay nat. *Hist.* Soc.. 50: 323-330.
- Talwar, P.K. and Jhingran, A.G. 1991. *Inland Fishes of India andadjacent countries*. Oxford and IBH Publishing Co., New Delhi.
- Wikramanayake. E.D. and Moyle, P.B. 1989. Ecological structure of tropical fish assemblages in wet-zone streams of Sri Lanka. J. Zoo. Lond, 218: 503-526.